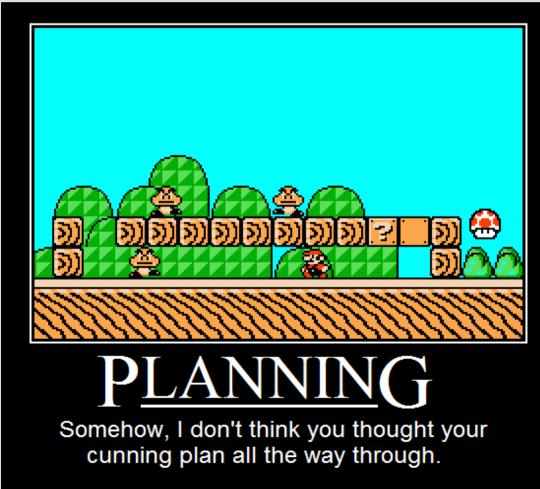
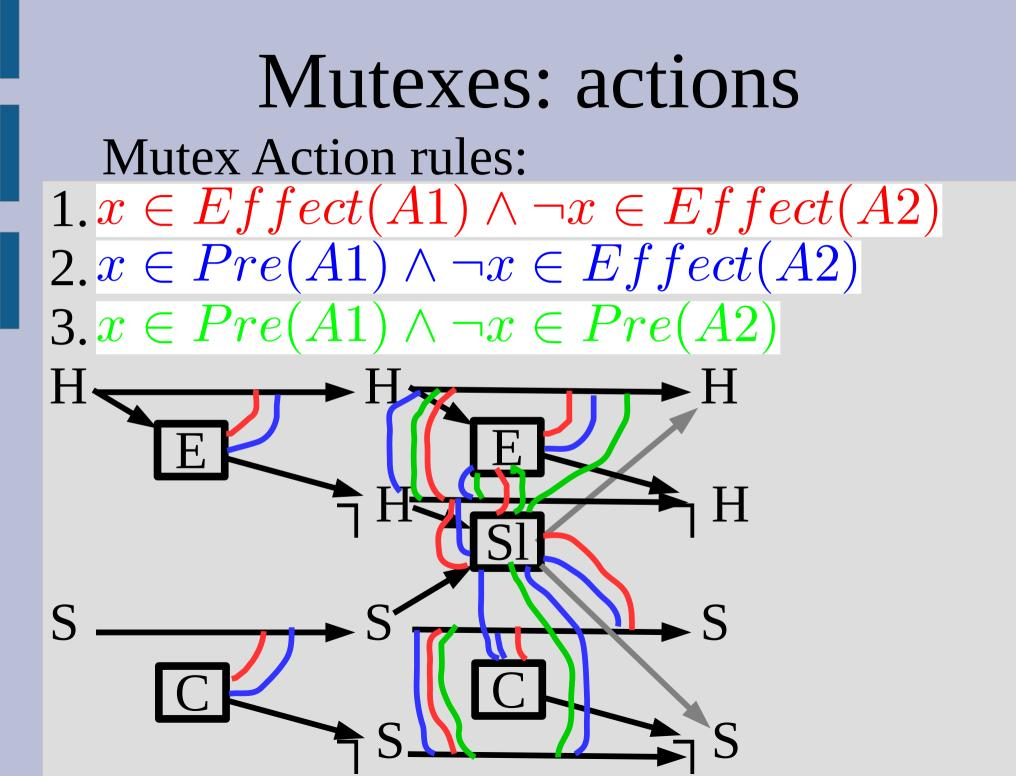
Planning (Ch. 10)



Graph Plan

Consider this problem:
Initial: $Sleepy(me) \wedge Hungry(me)$
Goal: $\neg Sleepy(me) \wedge \neg Hungry(me)$ Action(Eat(x),
Precondition: Hungry(x),
Effect: $\neg Hungry(x)$)Action(Coffee(x),
Precondition: ,
Effect: $\neg Sleepy(x)$)

Action(Sleep(x), Precondition: $Sleepy(x) \land \neg Hungr(x)$, Effect: $\neg Sleepy(x) \land Hungry(x)$)



There are 2 rules for states, but unlike action-mutexes they can change across levels

Opposite relations are mutexes (x and ¬ x)
 If there are mutexes between all possible actions that "lead" to a pair of states...

Two ways that "leading" can be in mutex:1. Actions are in mutex2. Preconditions of action pair are in mutex

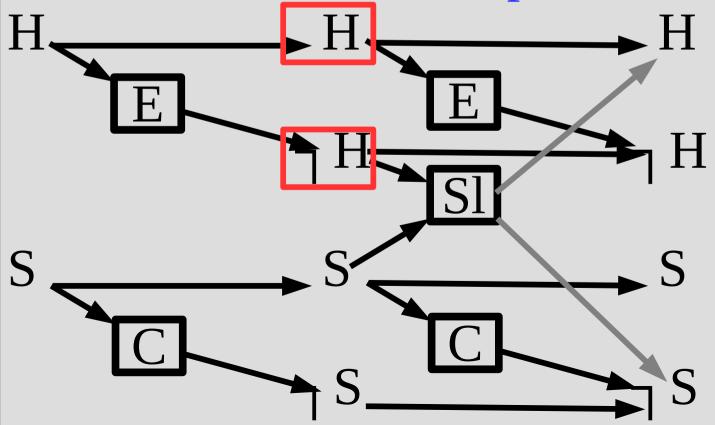
Another way to compute state mutexes:

(1) Add mutexes between all pairs in state(2) If any pair of actions can lead to this pair of relationships, un-mutex them

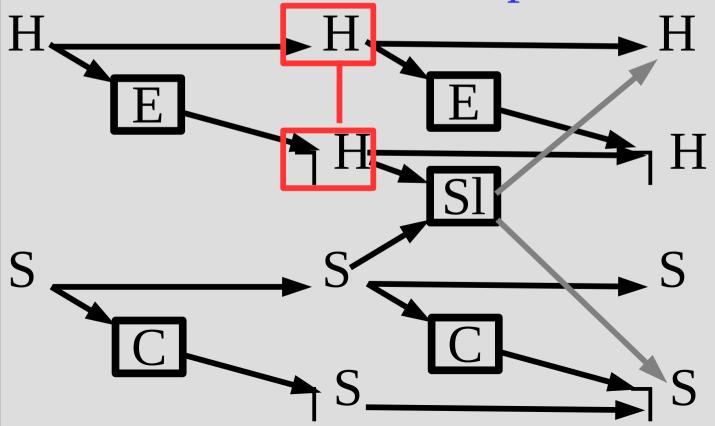
Recap:

If any valid pair of actions = no mutex All ways of reaching invalid = mutex

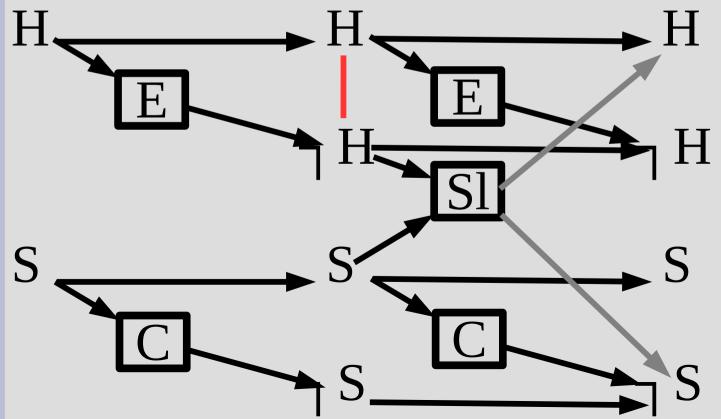
Opposite relations are mutexes (x and ¬ x)
 If there are mutexes between all possible actions that lead to a pair of states



Opposite relations are mutexes (x and ¬ x)
 If there are mutexes between all possible actions that lead to a pair of states

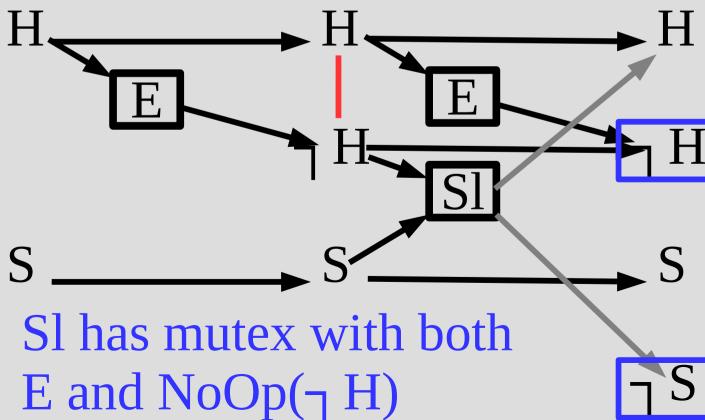


Opposite relations are mutexes (x and ¬ x)
 If there are mutexes between all possible actions that lead to a pair of states



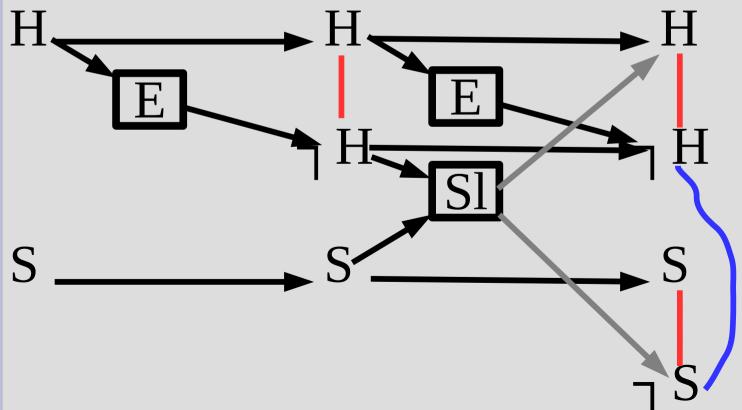
None... but if we remove coffee...

Opposite relations are mutexes (x and ¬ x)
 If there are mutexes between all possible actions that lead to a pair of states



This mutex will be gone on the next level (as you can eat again)

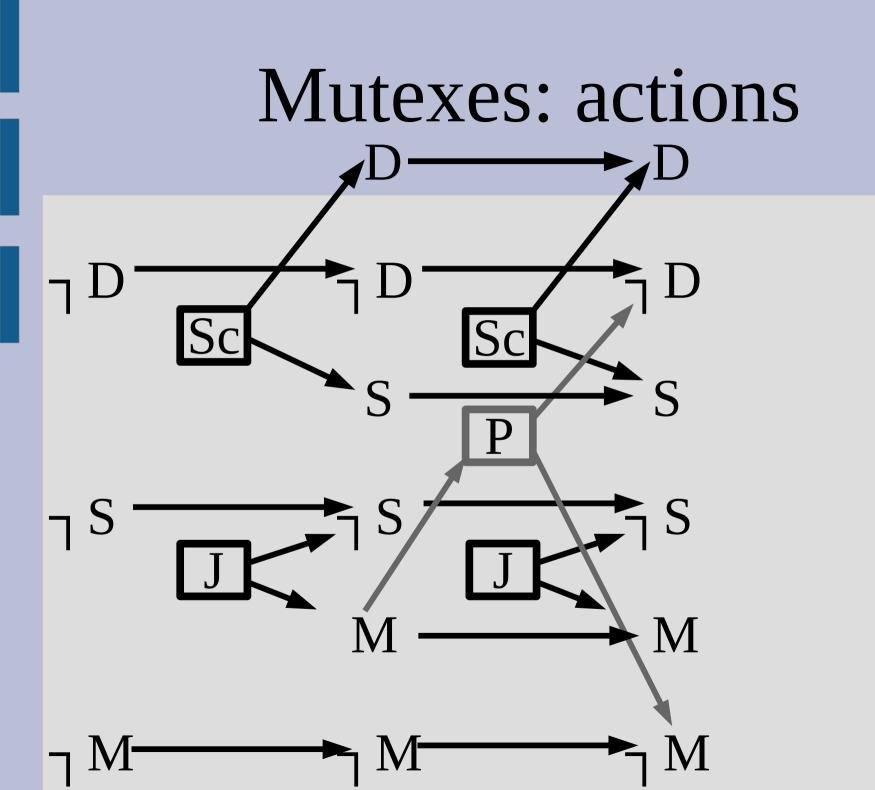
Opposite relations are mutexes (x and ¬ x)
 If there are mutexes between all possible actions that lead to a pair of states

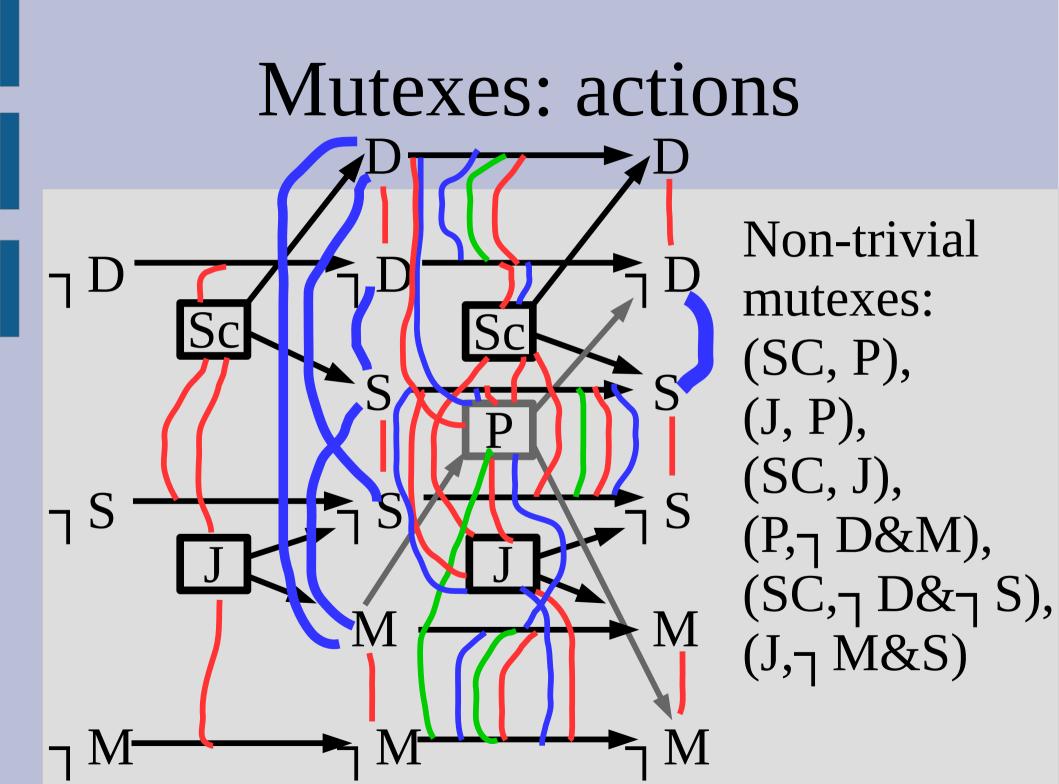


Mutexes: actions

Consider... Initial: $\neg Money \land \neg Smart \land \neg Debt$ Goal: $\neg Money \land Smart \land \neg Debt$ Action(School, Action (Job, Precondition:, Precondition:, Effect: $Debt \wedge Smart$) Effect: $Money \wedge \neg Smart$) Action(Pay, Precondition: Money,

Effect: $\neg Money \land \neg Debt$)





GraphPlan

GraphPlan can be computed in $O(n(a+l)^2)$, where n = levels before convergence a = number of actions l = number of relations/literals/states (square is due to needing to check all pairs)

The original planning problem is PSPACE, which is known to be harder than NP

GraphPlan: states

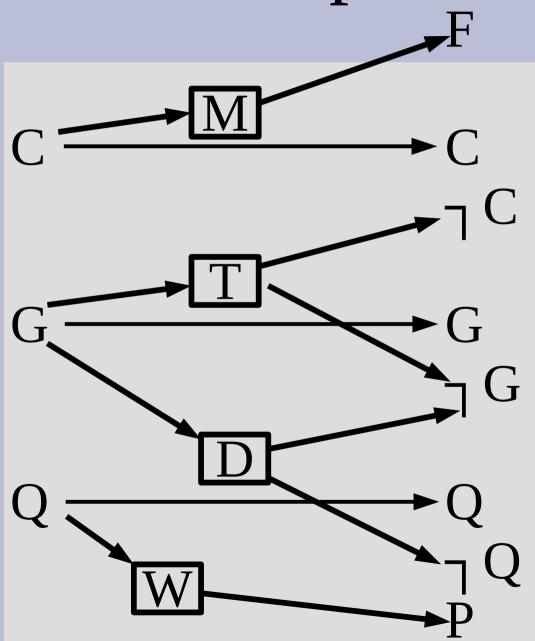
Let's consider this problem: Initial: $Clean \land Garbage \land Quiet$ Goal: $Food \land \neg Garbage \land Present$

Action: (*MakeFood*, Precondition: *Clean*, Effects: *Food*)

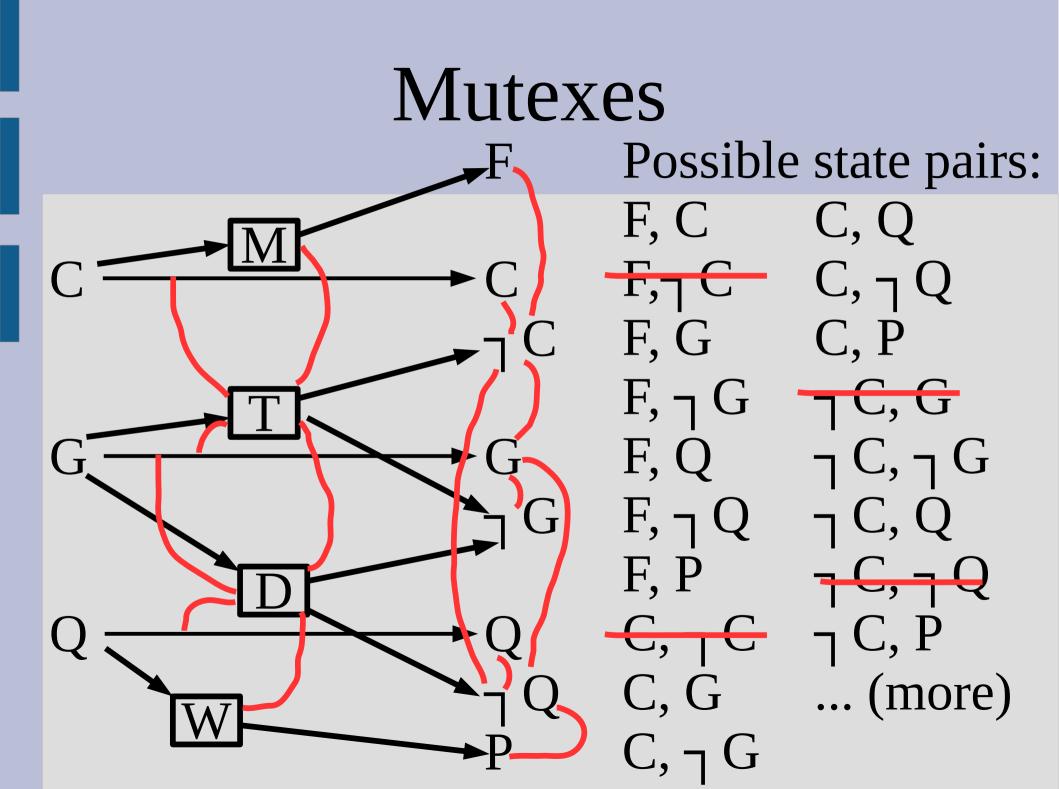
Action: (*Takeout*, Precondition: *Garbage*, Effects: $\neg Garbage \land \neg Clean$)

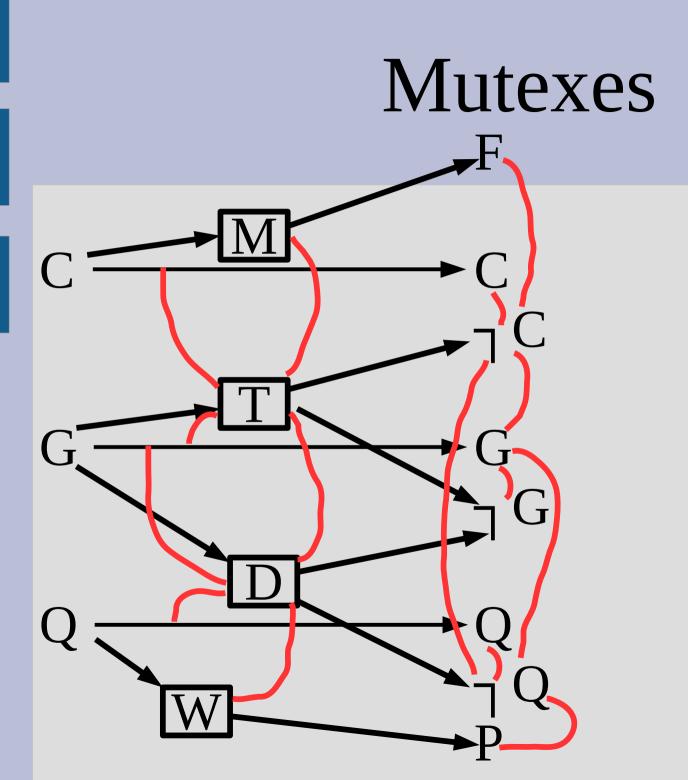
Action: (*Wrap*, Precondition: *Quiet*, Effects: *Present*) Action: (*Dolly*, Precondition: *Garbage*, Effects: $\neg Garbage \land \neg Quiet$)

GraphPlan: states

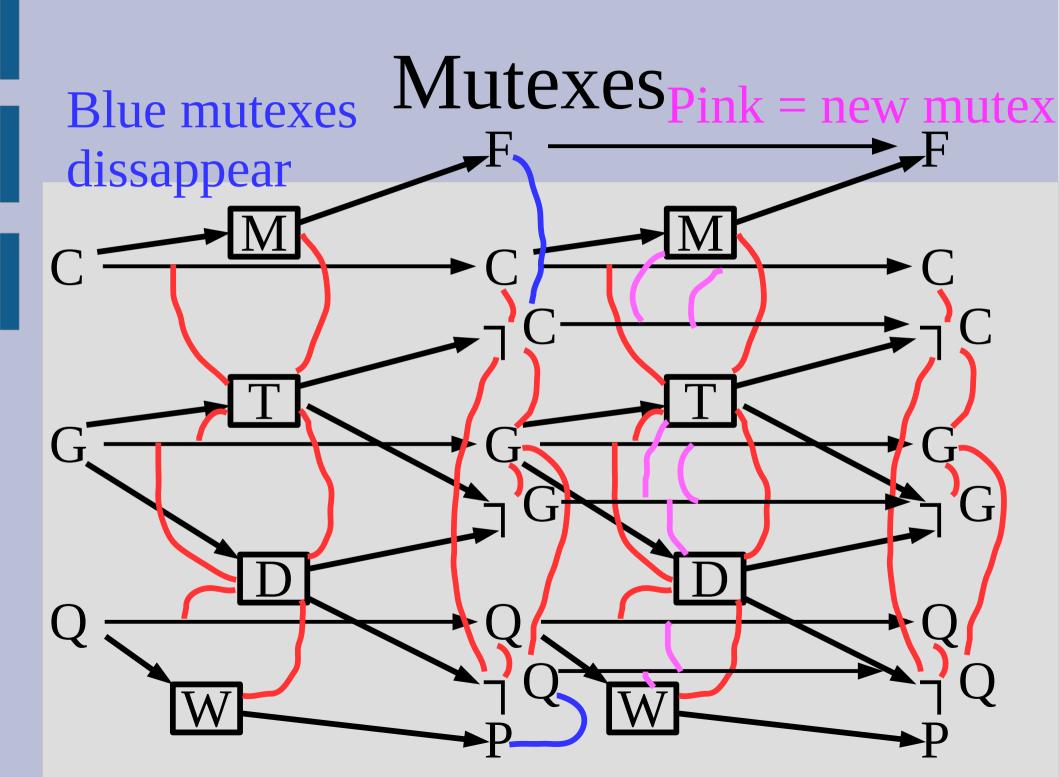


Take out one more level





Make one more level here!



GraphPlan is optimistic, so if any pair of goal states are in mutex, the goal is impossible

3 basic ways to use GraphPlan as heuristic:(1) Maximum level of all goals(2) Sum of level of all goals (not admissible)(3) Level where no pair of goals is in mutex

(1) and (2) do not require any mutexes, but are less accurate (quick 'n' dirty)

For heuristics (1) and (2), we relax as such:

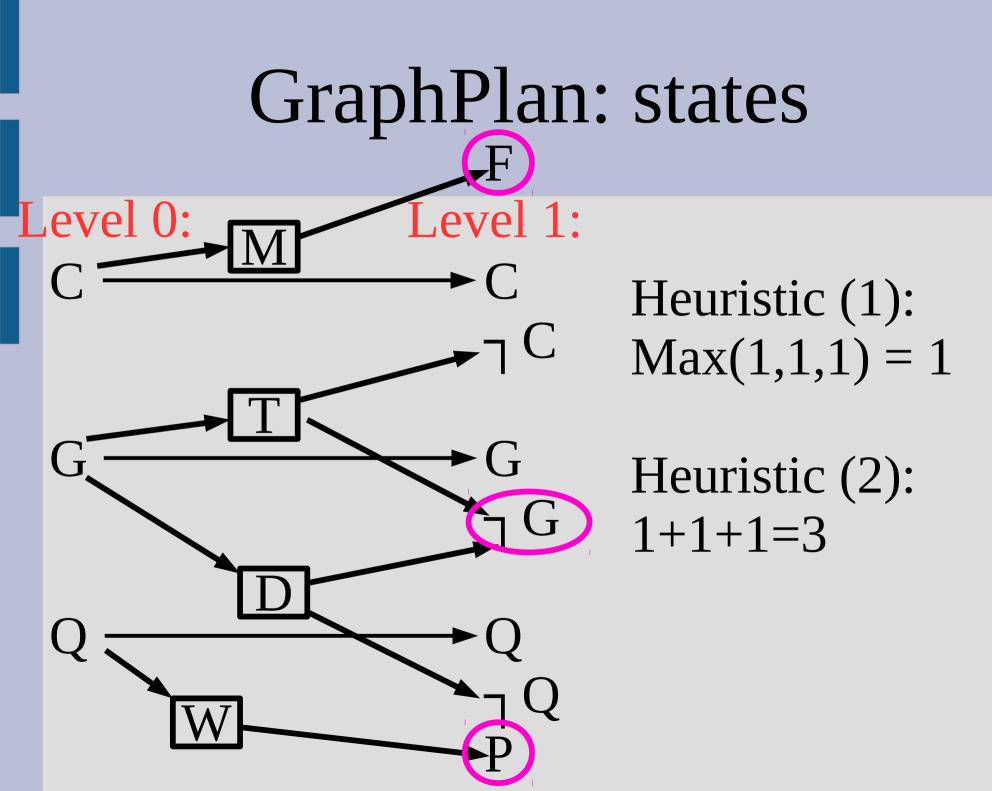
- 1. Multiple actions per step, so can only take fewer steps to reach same result
- 2. Never remove any states, so the number of possible states only increases

This is a valid simplification of the problem, but it is often too simplistic directly

Heuristic (1) directly uses this relaxation and finds the first time when all 3 goals appear at a state level

(2) tries to sum the levels of each individual first appearance, which is not admissible(but works well if they are independent parts)

Our problem: goal={Food, \neg Garbage, Present} First appearance: F=1, \neg G=1, P=1



Often the problem is too trivial with just those two simplifications

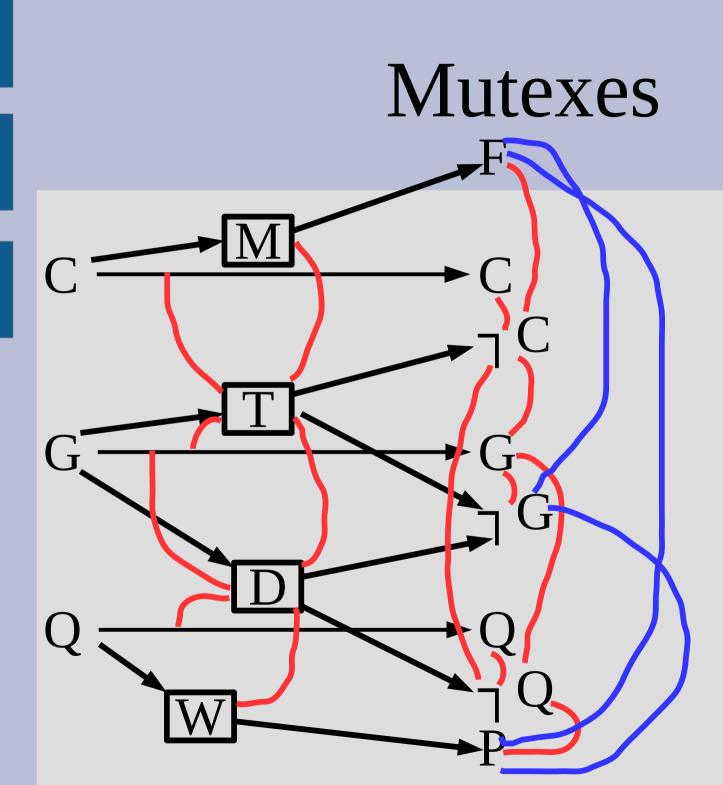
So we add in mutexes to keep track of invalid pairs of states/actions

This is still a simplification, as only impossible state/action pairs in the original problem are in mutex in the relaxation

Heuristic (3) looks to find the first time none of the goal pairs are in mutex

For our problem, the goal states are: (Food, ¬ Garbage, Present)

So all pairs that need to have no mutex: (F, \neg G), (F, P), (\neg G, P)



None of the pairs are in mutex at level 1

This is our heuristic estimate

Finding a solution

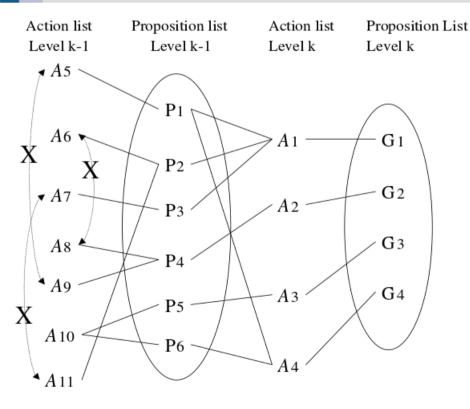
GraphPlan can also be used to find a solution:(1) Converting to a Constraint Sat. Problem(2) Backwards search

Both of these ways can be run once GraphPlan has all goal pairs not in mutex (or converges)

Additionally, you might need to extend it out a few more levels further to find a solution (as GraphPlan underestimates)

GraphPlan as CSP

Variables = states, Domains = actions out of Constraints = mutexes & preconditions



Variables: $G_1, \dots, G_4, P_1 \dots P_6$

Domains: $G_1: \{A_1\}, G_2: \{A_2\}G_3: \{A_3\}G_4: \{A_4\}$ $P_1: \{A_5\}P_2: \{A_6, A_{11}\}P_3: \{A_7\}P_4: \{A_8, A_9\}$ $P_5: \{A_{10}\}P_6: \{A_{10}\}$

Constraints (normal):
$$P_1 = A_5 \Rightarrow P_4 \neq A_9$$

 $P_2 = A_6 \Rightarrow P_4 \neq A_8$
 $P_2 = A_{11} \Rightarrow P_3 \neq A_7$

Constraints (Activity): $G_1 = A_1 \Rightarrow Active\{P_1, P_2, P_3\}$ $G_2 = A_2 \Rightarrow Active\{P_4\}$ $G_3 = A_3 \Rightarrow Active\{P_5\}$ $G_4 = A_4 \Rightarrow Active\{P_1, P_6\}$

Init State: $Active \{G_1, G_2, G_3, G_4\}$

(a) Planning Graph

(b) DCSP from Do & Kambhampati

Finding a solution

For backward search, attempt to find arrows back to the initial state(without conflict/mutex)

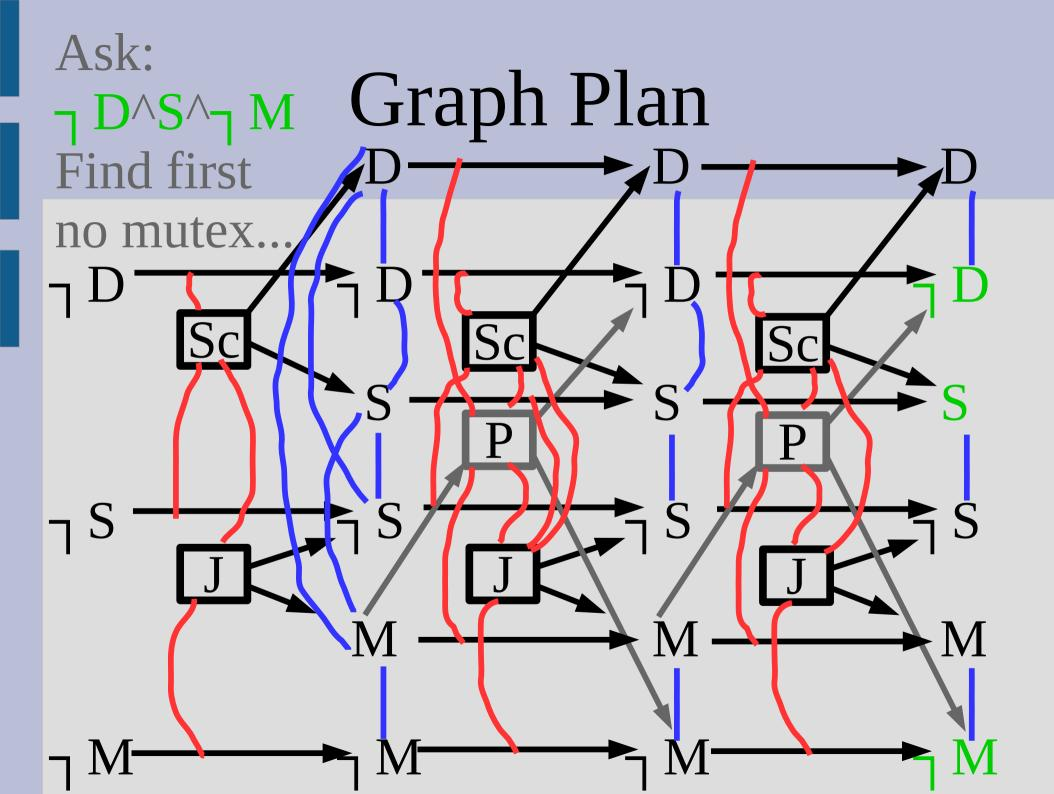
Start by finding actions that satisfy all goal conditions, then recursively try to satisfy all of the selected actions' preconditions

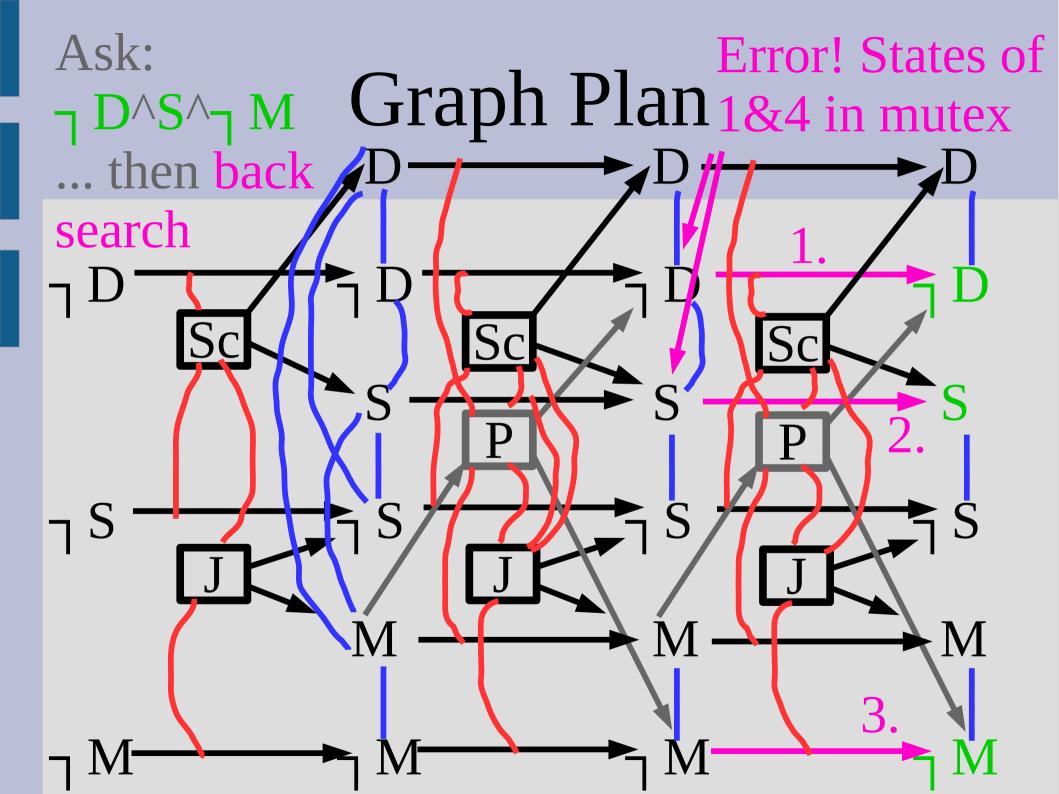
If this fails to find a solution, mark this level and all the goals not satisfied as: (level, goals) (level, goals) stops changing, no solution

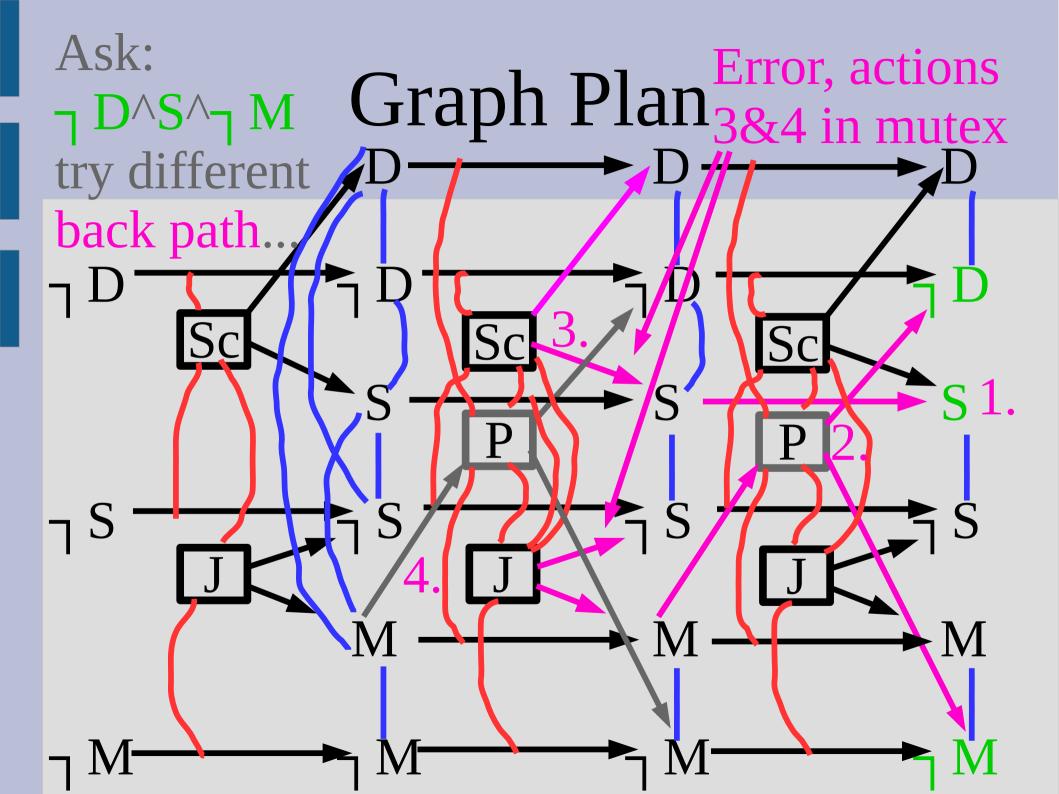
Graph Plan

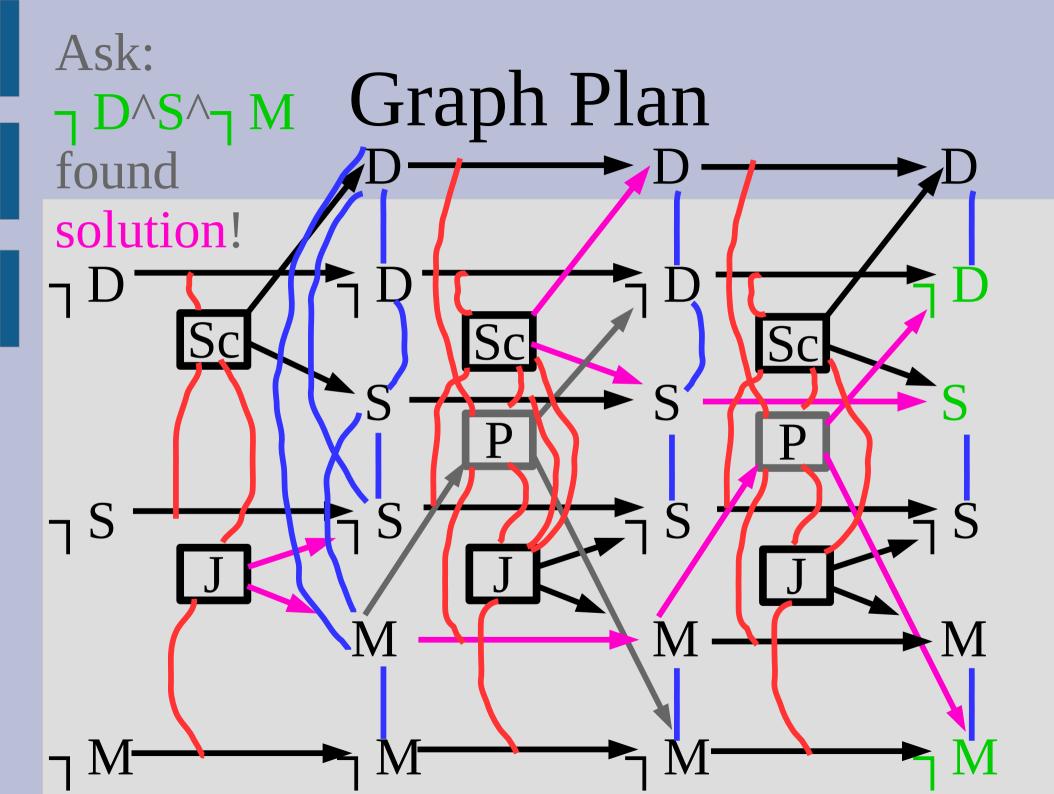
Remember this... Initial: $\neg Money \land \neg Smart \land \neg Debt$ Goal: $\neg Money \land Smart \land \neg Debt$ Action(School, Action (Job, Precondition:, Precondition: , Effect: $Debt \land Smart$) Effect: $Money \land \neg Smart$) Action(Pay, Precondition: Money,

Effect: $\neg Money \land \neg Debt$)









Finding a solution

Formally, the algorithm is:

graph = initial noGoods = empty table (hash) for level = 0 to infinity if all goal pairs not in mutex solution = recursive search with noGoods if success, return paths if graph & noGoods converged, return fail graaph = expand graph

