
Using first order logic (Ch. 9)



Announcements

Writing 4 posted

Unification

```
Objects = \{Sue, Alex, Devin\}

\forall x, y \ Sibling(x, y) \Rightarrow Sibling(y, x)

Sibling(Sue, Devin)

\neg Sibling(Devin, Alex)
```

First sentence is the only one with variables, there are 9 options (only 6 if $x \neq y$)

One unification is {x/Sue, y/Devin}
We cannot say {x/Devin, y/Alex}, as this is creates a contradiction

Review: unification & MP

Today we will focus on using modus ponens with unification to infer whether a statement is true or not

To use general modus ponens, we need to find a substitution for the variables that is valid

Finding this substitution is more or less a brute force method (try to substitute the most restricted variables first)

General modus ponens

```
You try!
```

```
\forall x \; Meat(x) \land Make(Bread, x, Bread) \Rightarrow Sandwich(Bread)
```

$$\forall x, y \ OnGrill(x, y) \land Sandwich(y) \Rightarrow Grilled(y)$$

$$\forall x, y \ OnGrill(x, y) \land Meat(y) \Rightarrow Grilled(y)$$

$$\exists x \; Meat(x)$$

$$\forall x, y \ OnGrill(x, y)$$

$$\forall x, y, z \; Make(x, y, z)$$

Can you get Grilled(Bread)? How about Grilled(Chicken)?

General modus ponens

```
You try!
```

```
\forall x \; Meat(x) \land Make(Bread, x, Bread) \Rightarrow Sandwich(Bread)
```

$$\forall x, y \ OnGrill(x, y) \land Sandwich(y) \Rightarrow Grilled(y)$$

$$\forall x, y \ OnGrill(x, y) \land Meat(y) \Rightarrow Grilled(y)$$

$$\exists x \; Meat(x)$$

$$\forall x, y \ OnGrill(x, y)$$

$$\forall x, y, z \; Make(x, y, z)$$

Can you get Grilled(Bread)? Yes How about Grilled(Chicken)? No

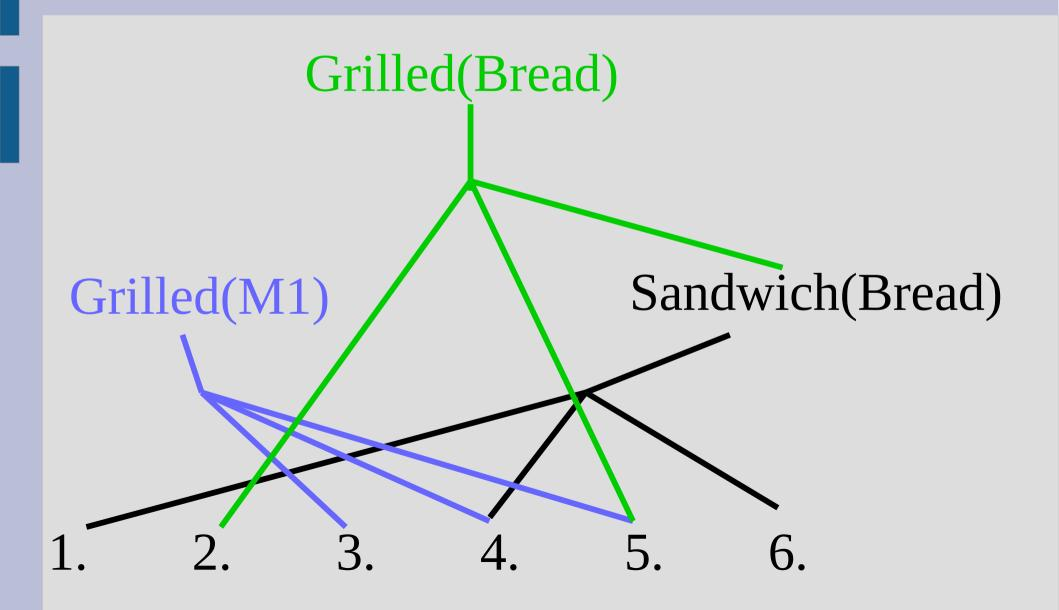
You probably just reasoned out the way to think through this, but we will talk about two algorithms to do this in a procedural manner

The first we will look at is <u>forward chaining</u>, where you build up new sentences using modus ponens until you generate your goal

Then we will talk about improvements over this basic implementation

Consider the following labeling...

- 1. $\forall x \; Meat(x) \land Make(Bread, x, Bread) \Rightarrow Sandwich(Bread)$
- 2. $\forall x, y \ OnGrill(x, y) \land Sandwich(y) \Rightarrow Grilled(y)$
- 3. $\forall x, y \ OnGrill(x, y) \land Meat(y) \Rightarrow Grilled(y)$
- 4. $\exists x \; Meat(x)$
- 5. $\forall x, y \ OnGrill(x, y)$
- 6. $\forall x, y, z \; Make(x, y, z)$

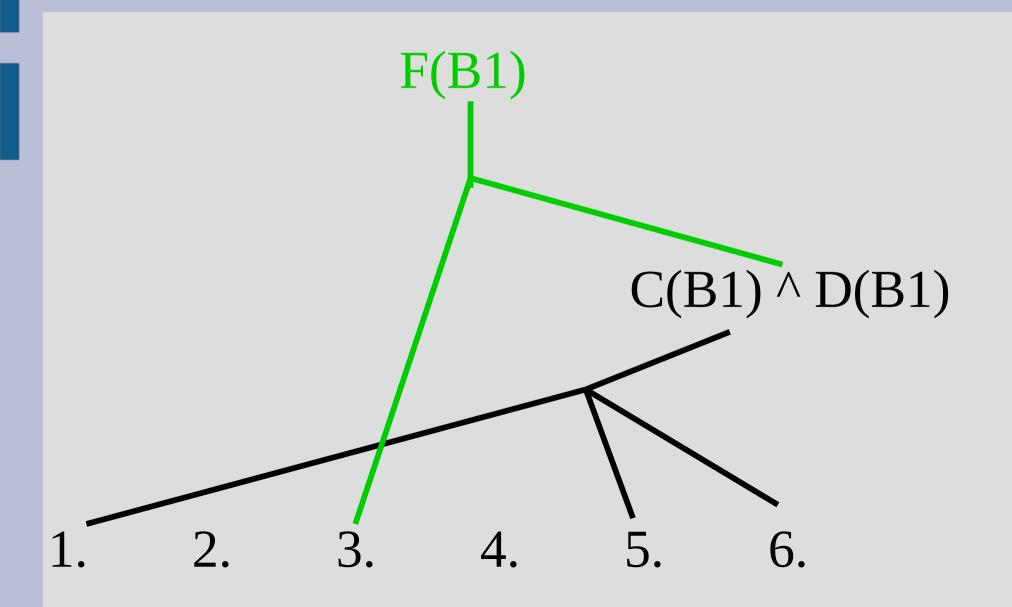


```
Algorithm:
1. repeat until new empty
2.
       new \leftarrow \{\}
       for each sentence in KB
3.
4.
          for each substantiation for a modus ponens
5.
             q ← substitute RHS of modus ponens
6.
             if q does not unify/match sentence in KB
7.
               new ← new U q
               if q satisfies query, return q
8.
        add new to KB
9.
```

return false

Build the whole forward chaining KB for:

- 1. $\forall x \ A(x) \land B(x) \Rightarrow C(x) \land D(x)$
- $2. \exists x \ C(x) \Rightarrow E(x)$
- 3. $\forall x \ D(x) \Rightarrow F(x)$
- 4. $\forall x \ E(x) \land F(x) \Rightarrow G(x)$
- $5. \ \forall x \ A(x)$
- 6. $\exists x \ B(x)$



This basic approach is redundant and can be improved in three major ways:

- 1. Improve the efficiency of unification
 - -Allows for faster modus ponens
- 2. Incremental forward chaining
 - -Reduces redundant computations
- 3. Eliminate irrelevant facts
 - -Prunes KB

Unification efficiency

It is efficient to unify/substitute for the variable with the least possibilities on the left hand side (LHS) of modus ponens

This is basically the same arguments are the "minimum remaining value" for CSPs

The look-up of values for a single variable is constant time, but then we need to compare against all other in sentence (NP-hard problem)

Unification efficiency

In the example, we only have B(B1) true for some variable B1, which is probably smaller than all possible A(x)

So here it would make sense to substitute B1 first into the first sentence, then try to find a matching A value (which is easy as A(x) is valid for any x)

Incremental chaining

All novel sentences build off the "new" set (except for building the first level)

The computer re-searches all the old sentences every time and regenerates the same sentences

By requiring the "new" set to be involved, we can greatly cut down computation of the depth of chain tree is fairly deep

Incremental chaining

In the example, the first loop of chaining finds: $C(B1) \wedge D(B1)$

When starting the second loop, all possible combinations of the original KB will be searched again, and generate the above again

Instead, we can limit our search to just $C(B1) \wedge D(B1)$ combined with any of the original KB sentences

Eliminate irrelevancy

There are two primary ways to do this:

- 1. Start from the goal and work backwards
- 2. Restrict KB to help guide search

The first way works backwards keeping track of any possible useful sentences

Any sentences not found on the backtrack can be discarded without effecting this query

Eliminate irrelevancy

You can add more restrictions to existing sentences to focus the search early on

This combined with the unification efficiency can greatly speed up search

For example, if we queried: F(Cat), we could modify the first sentence: $\forall x \; Elim(x) \land A(x) \land B(x) \Rightarrow C(x) \land D(x)$

and add Elim(Cat) to cause conflict early

Forward chaining is <u>sound</u> (will not create invalid sentences)

If all the sentences in the KB are <u>definite</u> then it is <u>complete</u> (can find all entailed sentences)

<u>Definite</u> means that there can only be one positive literal in CNF form

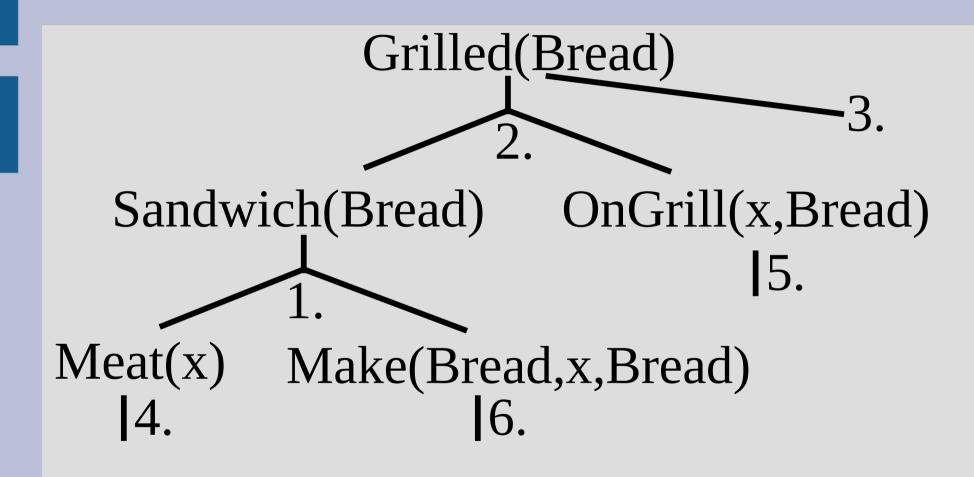
Backward chaining is almost the opposite of forward chaining (like eliminating irrelevancy)

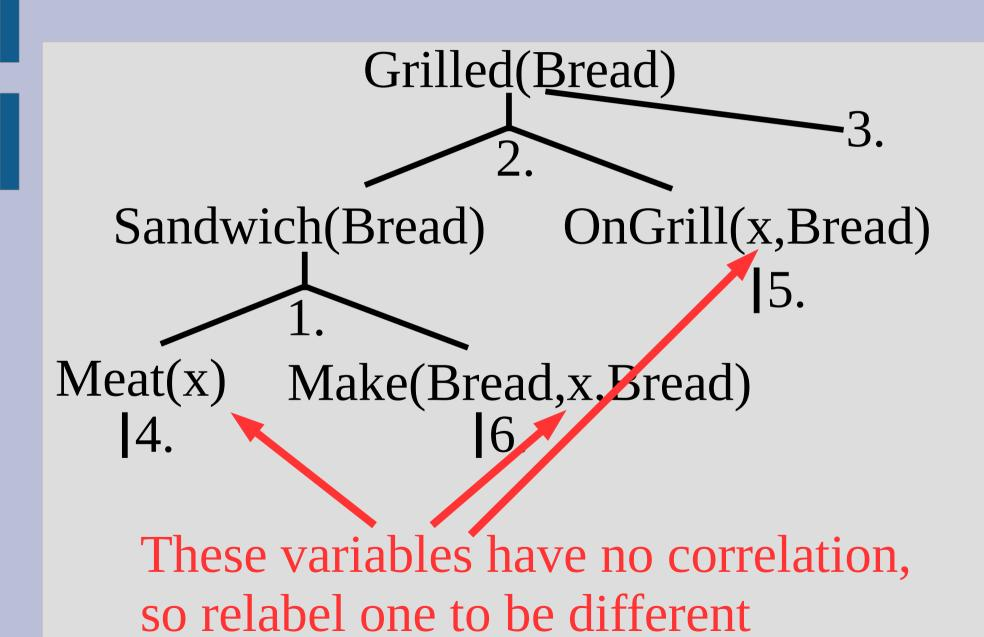
You try all sentences that are of the form: $P1 \land P2 \land ... \Rightarrow Goal$, and try to find a way to satisfy P1, P2, ... recursively

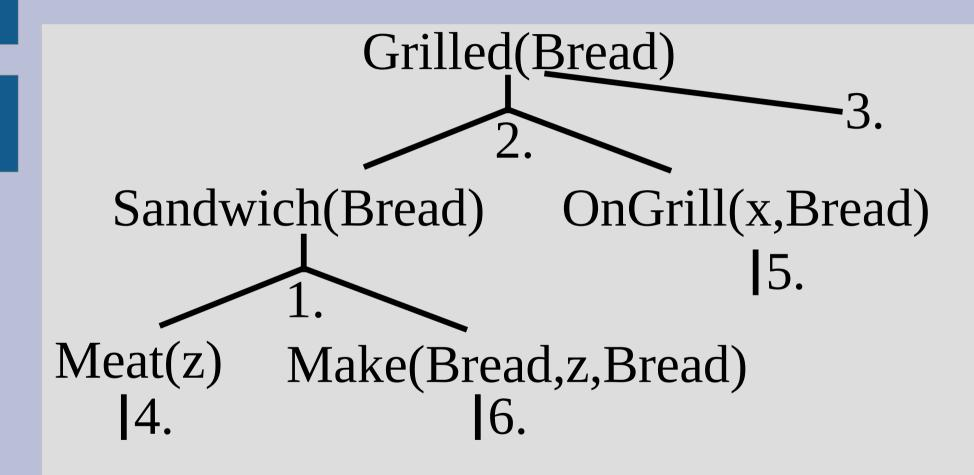
This is similar to a depth first search AND/OR trees (OR are possible substitutions while AND nodes are the sentence conjunctions)

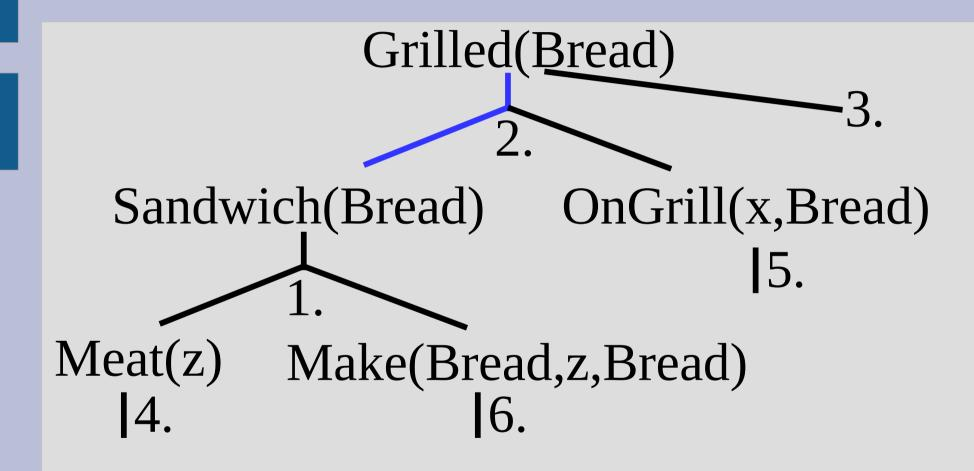
Let's go back to this and backward chain Grilled(Bread)

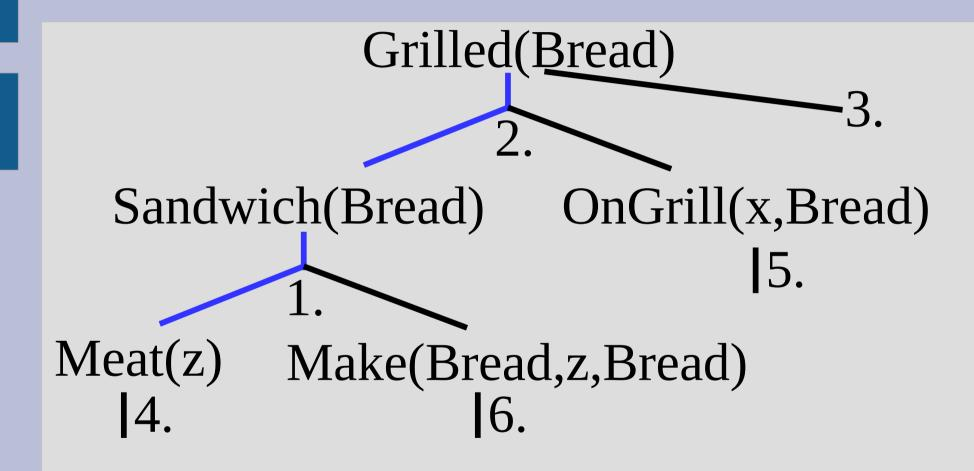
- 1. $\forall x \; Meat(x) \land Make(Bread, x, Bread) \Rightarrow Sandwich(Bread)$
- 2. $\forall x, y \ OnGrill(x, y) \land Sandwich(y) \Rightarrow Grilled(y)$
- 3. $\forall x, y \ OnGrill(x, y) \land Meat(y) \Rightarrow Grilled(y)$
- $\exists x \; Meat(x)$
- 5. $\forall x, y \ OnGrill(x, y)$
- 6. $\forall x, y, z \; Make(x, y, z)$

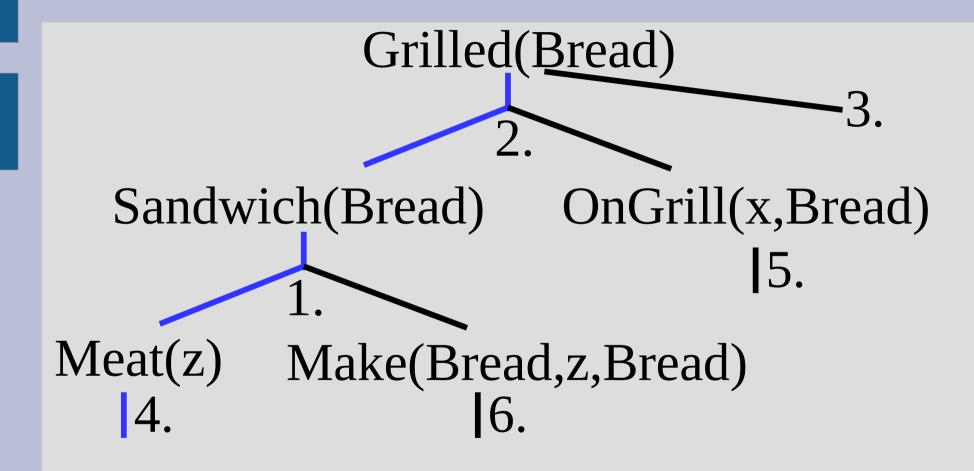


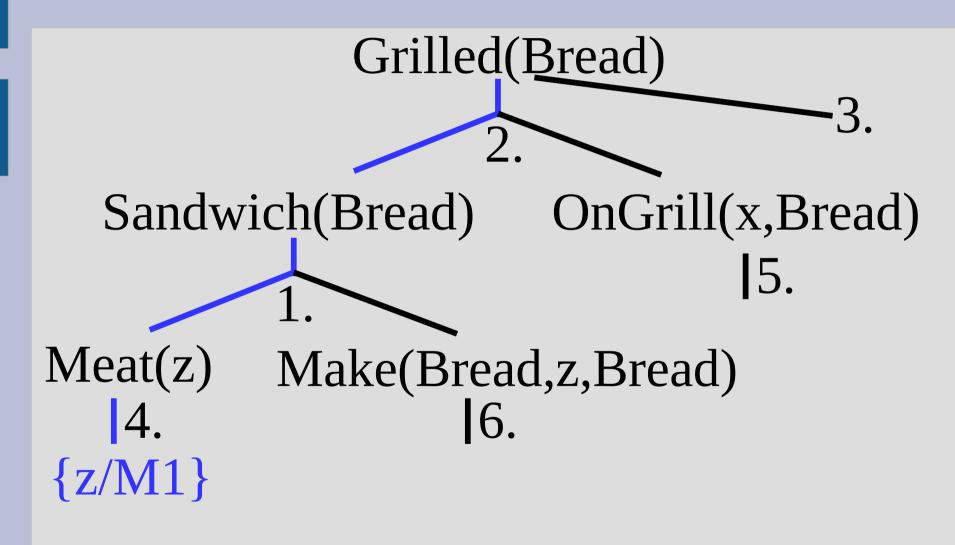


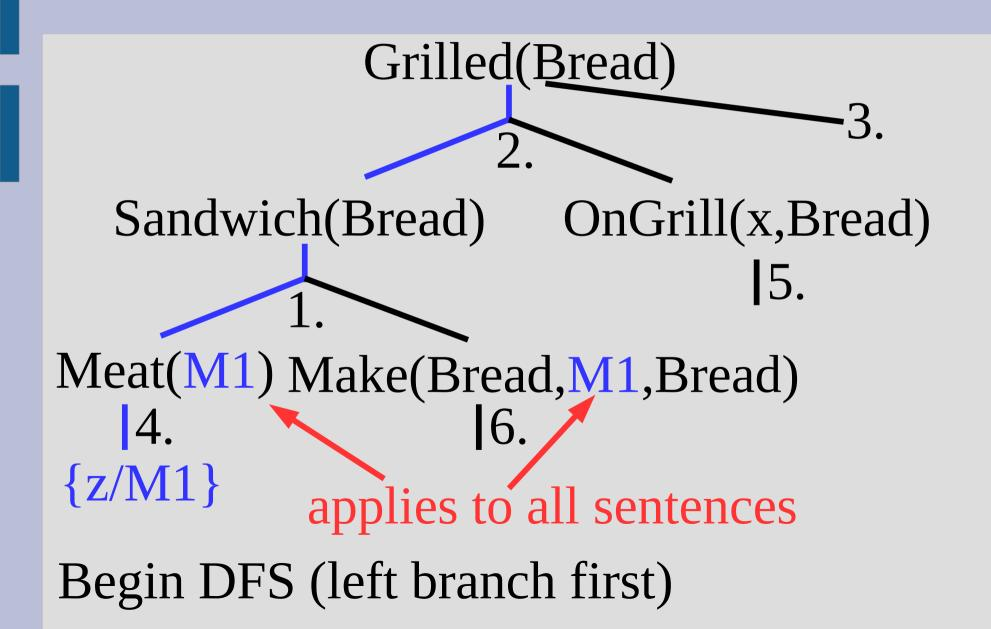


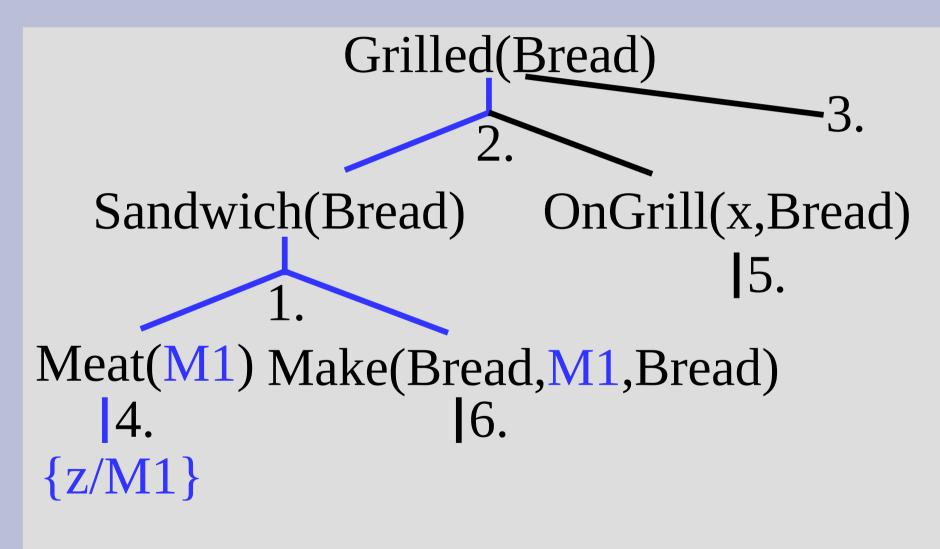




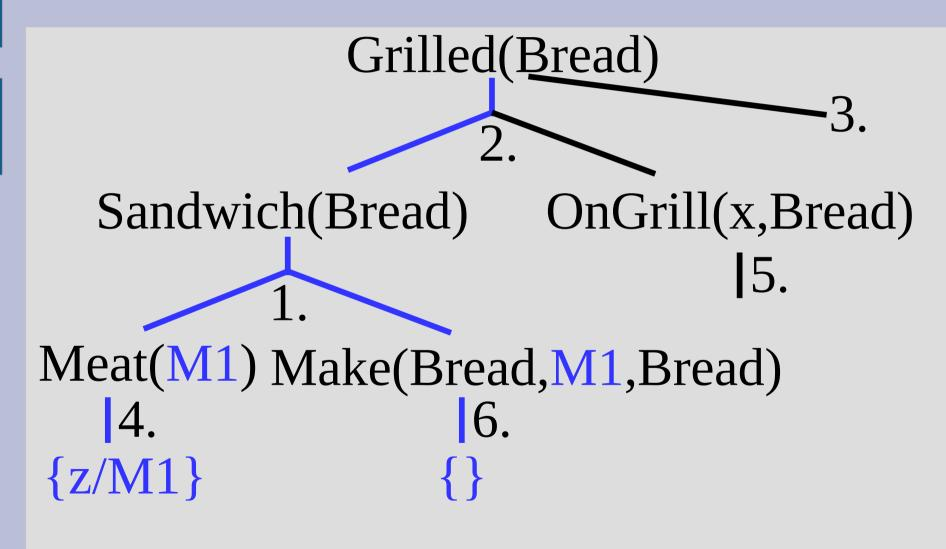








```
Grilled(Bread)
  Sandwich(Bread)
                     OnGrill(x,Bread)
Meat(M1) Make(Bread,M1,Bread)
{z/M1}
```



```
Grilled(Bread)
  Sandwich(Bread)
                    OnGrill(x,Bread)
Meat(M1) Make(Bread,M1,Bread)
{z/M1}
```

```
Grilled(Bread)
  Sandwich(Bread)
                    OnGrill(x,Bread)
Meat(M1) Make(Bread,M1,Bread)
{z/M1}
```

```
Grilled(Bread)
  Sandwich(Bread)
                      OnGrill(x,Bread)
                          [5. {x/any x}
Meat(M1) Make(Bread,M1,Bread)
                  6.
{z/M1}
```

The algorithm to compute this needs to mix between going deeper into the tree (ANDs) and unifying/substituting (ORs)

For this reason, the search is actually two different mini-algorithms that intermingle:

- 1. FOL-BC-OR (unify)
- 2. FOL-BC-AND (depth)

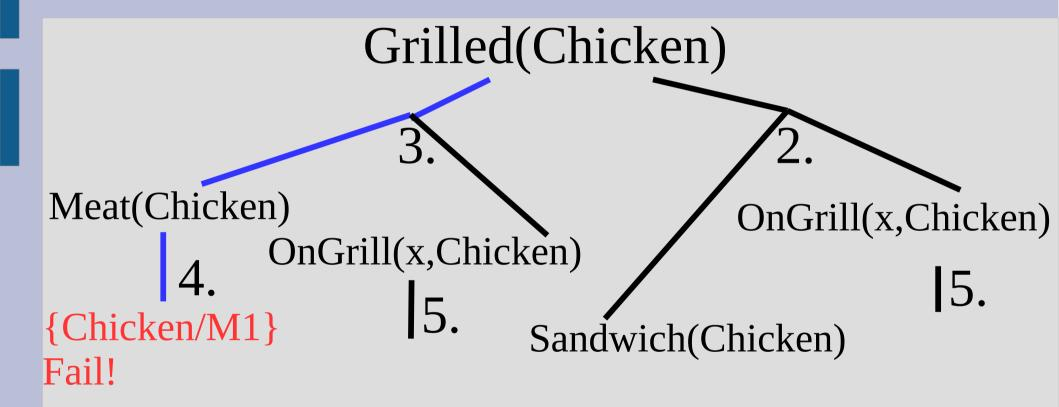
```
FOL-BC-OR(KB, goal, sub)
1. for each rule (lhs => rhs) with rhs == goal
      standardize-variables(lhs, rhs)
      for each newSub in FOL-BC-AND(KB, lhs, unify(rhs, goal sub))
3.
         yield newSub
4.
FOL-BC-AND(KB, goals sub)
1. if sub = failure, return
   else if length(goals) == 0 then yield sub
3. else
      first,rest ← First(goals), Rest(goals)
4.
      for each newSub in FOL-BC-OR(KB, substitute(sub, first), sub)
5.
6.
         for each newNewSub in FOL-BC-AND(KB, rest, newSub)
```

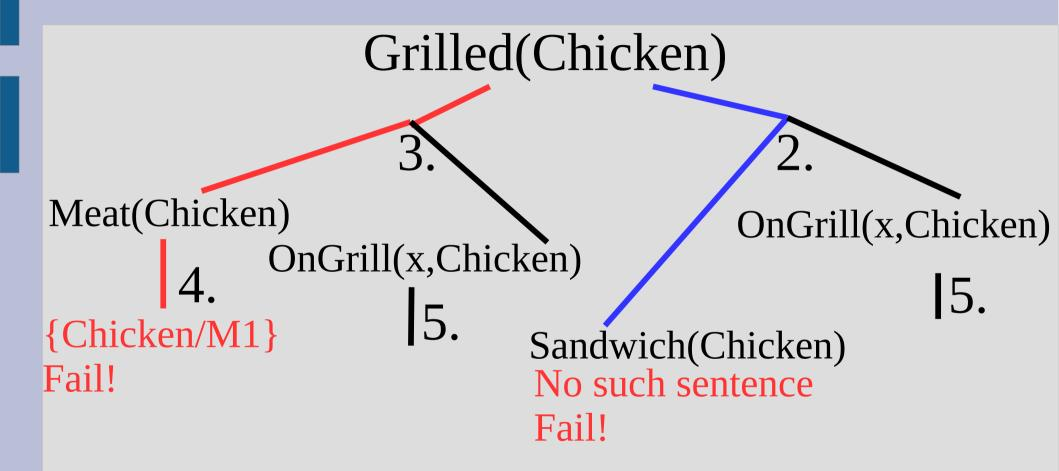
yield newNewSub

7.

Use backward chaining to infer: Grilled(Chicken)

- 1. $\forall x \; Meat(x) \land Make(Bread, x, Bread) \Rightarrow Sandwich(Bread)$
- 2. $\forall x, y \ OnGrill(x, y) \land Sandwich(y) \Rightarrow Grilled(y)$
- 3. $\forall x, y \ OnGrill(x, y) \land Meat(y) \Rightarrow Grilled(y)$
- 4. $\exists x \; Meat(x)$
- 5. $\forall x, y \ OnGrill(x, y)$
- 6. $\forall x, y, z \; Make(x, y, z)$





Similar to normal DFS, this backward chaining can get stuck in infinite loops (in the case of functions)

However, in general it can be much faster as it can be fairly easily parallelized (the different branches of the tree)