
# Uninformed Search (Ch. 3-3.4)





## Small examples

8-Queens: how to fit 8 queens on a 8x8 board so no 2 queens can capture each other

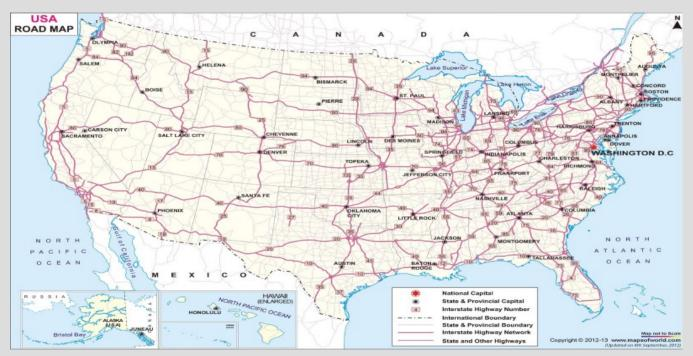
Two ways to model this: Incremental = each action is to add a queen to the board  $(1.8 \times 10^{14} \text{ states})$ 

<u>Complete state formulation</u> = all 8 queens start on board, action = move a queen (2057 states)

W

## Real world examples

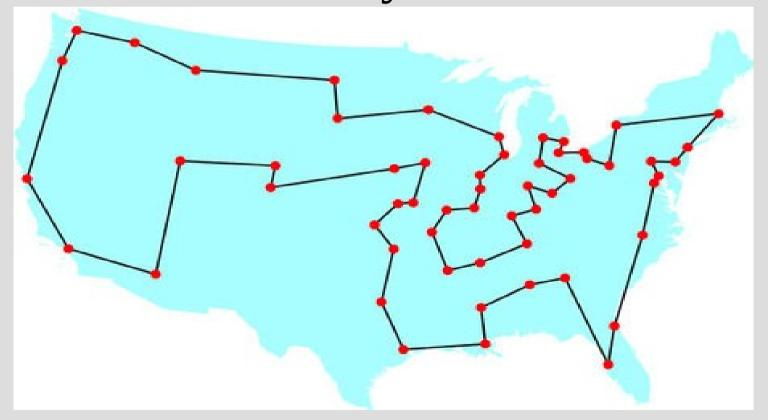
#### Directions/traveling (land or air)



Model choices: only have interstates? Add smaller roads, with increased cost? (pointless if they are never taken)

## Real world examples

Traveling salesperson problem (TSP): Visit each location exactly once and return to start

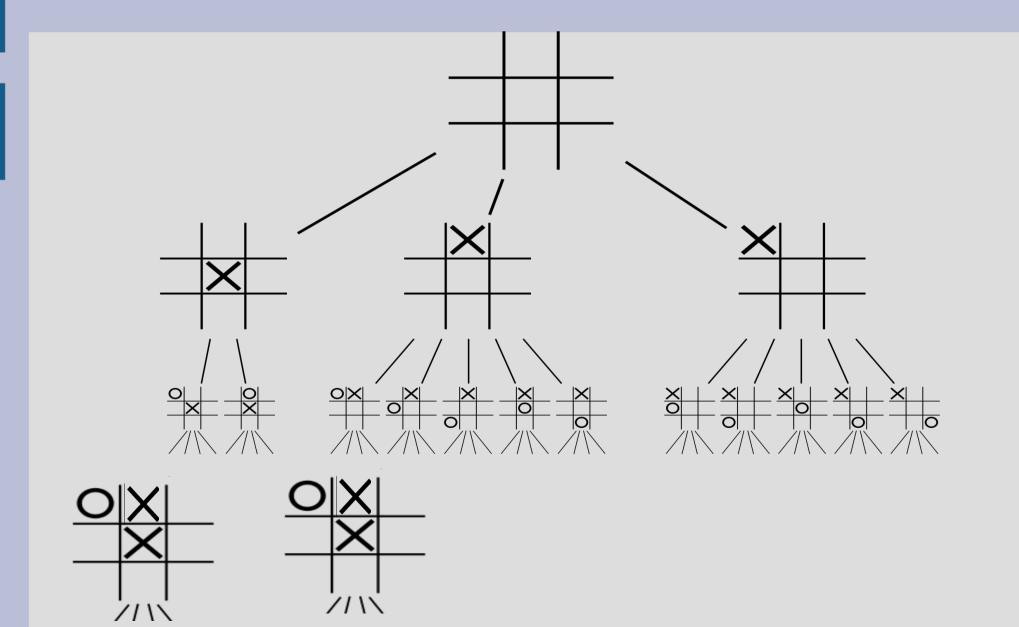


Goal: Minimize distance traveled

To search, we will build a tree with the root as the initial state

```
function tree-search(root-node)
  fringe ← successors(root-node)
  while ( notempty(fringe) )
        {node ← remove-first(fringe)}
        state ← state(node)
        if goal-test(state) return solution(node)
        fringe ← insert-all(successors(node),fringe) }
  return failure
end tree-search
```

Any problems with this?



8-queens can actually be generalized to the question:

Can you fit n queens on a z by z board?

Except for a couple of small size boards, you can fit z queens on a z by z board

This can be done fairly easily with recursion

(See: nqueens.py)

We can remove visiting states multiple times by doing this:

```
function tree-search(root-node)
fringe ← successors(root-node)
explored ← empty
while ( notempty(fringe) )
{node ← remove-first(fringe)
state ← state(node)
if goal-test(state) return solution(node)
explored ← insert(node,explored)
fringe ← insert-all(successors(node),fringe, if node not in explored)
}
return failure
end tree-search
```

But this is still not necessarily all that great...

Next we will introduce and compare some tree search algorithms

These all assume nodes have 4 properties:

- 1. The current state
- 2. Their parent state (and action for transition)
- 3. Children from this node (result of actions)
- 4. Cost to reach this node (from root)

When we find a goal state, we can back track via the parent to get the sequence

To keep track of the unexplored nodes, we will use a queue (of various types)

The explored set is probably best as a hash table for quick lookup (have to ensure similar states reached via alternative paths are the same in the hash, can be done by sorting)

The search algorithms metrics/criteria:

- 1. Completeness (does it terminate with a valid solution)
- 2. Optimality (is the answer the best solution)
- 3. Time (in big-O notation)
- 4. Space (big-O)
- b = maximum branching factor
- d = minimum depth of a goal
- m =maximum length of any path(depth of tree)

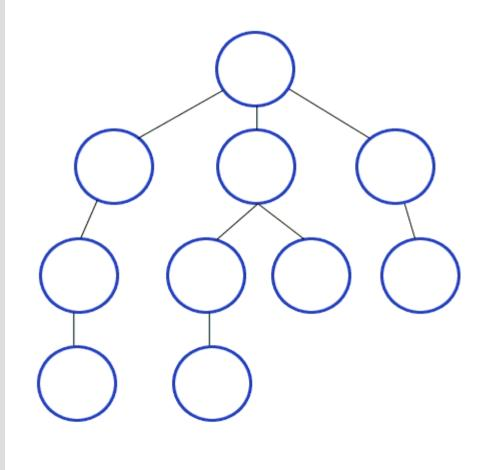
#### Uninformed search

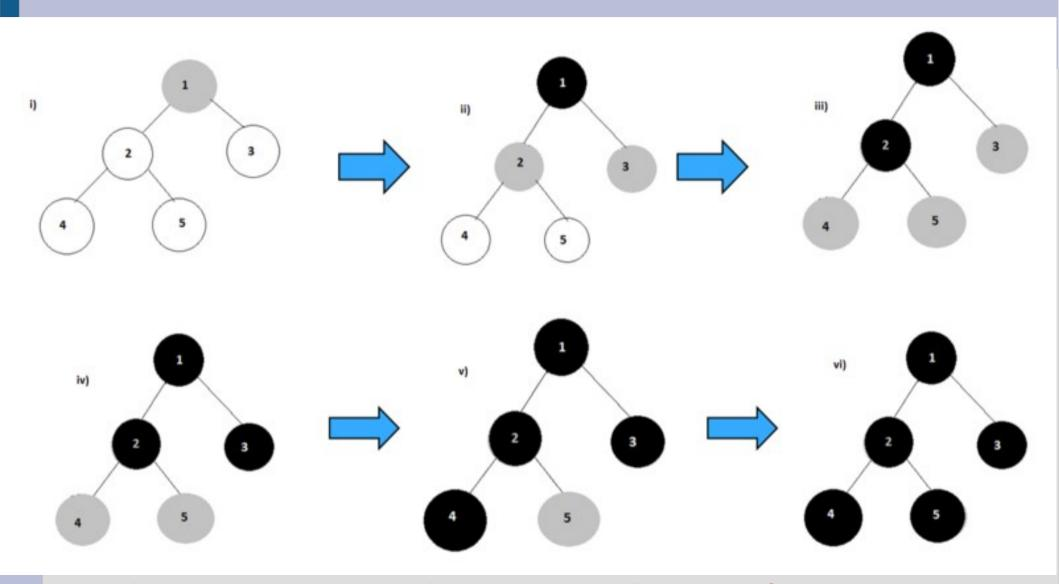
Today, we will focus on <u>uninformed search</u>, which only have the node information (4 parts) (the costs are given and cannot be computed)

Next time we will continue with <u>informed</u> <u>search</u>es that assume they have access to additional structures of the problem (i.e. if costs were distances between cities, you could also compute the distance "as the bird flies")

Breadth first search checks all states which are reached with the fewest actions first

(i.e. will check all states that can be reached by a single action from the start, next all states that can be reached by two actions, then three...)





(see: https://www.youtube.com/watch?v=5UfMU9TsoEM)

(see: https://www.youtube.com/watch?v=nI0dT288VLs)

BFS can be implemented by using a simple FIFO (first in, first out) queue to track the fringe/frontier/unexplored nodes

Metrics for BFS:

Complete (i.e. guaranteed to find solution if exists)

Non-optimal (unless uniform path cost)

Time complexity =  $O(b^d)$ 

Space complexity =  $O(b^d)$ 

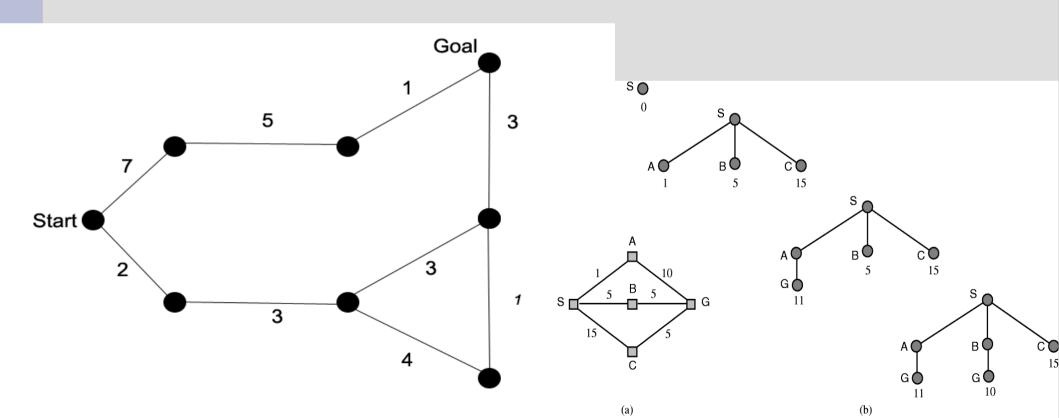
Exponential problems are not very fun, as seen in this picture:

Depth	Nodes	Time		N	Memory	
2	110	.11	milliseconds	107	kilobytes	
4	11,110	11	milliseconds	10.6	megabytes	
6	$10^{6}$	1.1	seconds	1	gigabyte	
8	$10^{8}$	2	minutes	103	gigabytes	
10	$10^{10}$	3	hours	10	terabytes	
12	$10^{12}$	13	days	1	petabyte	
14	$10^{14}$	3.5	years	99	petabytes	
16	$10^{16}$	350	years	10	exabytes	

Figure 3.13 Time and memory requirements for breadth-first search. The numbers shown assume branching factor b = 10; 1 million nodes/second; 1000 bytes/node.

#### Uniform-cost search

<u>Uniform-cost search</u> also does a queue, but uses a priority queue based on the cost (the lowest cost node is chosen to be explored)



#### Uniform-cost search

The only modification is when exploring a node we cannot disregard it if it has already been explored by another node

We might have found a shorter path and thus need to update the cost on that node

We also do not terminate when we find a goal, but instead when the goal has the lowest cost in the queue.

## Uniform-cost search

UCS is..

- 1. Complete (if costs strictly greater than 0)
- 2. Optimal

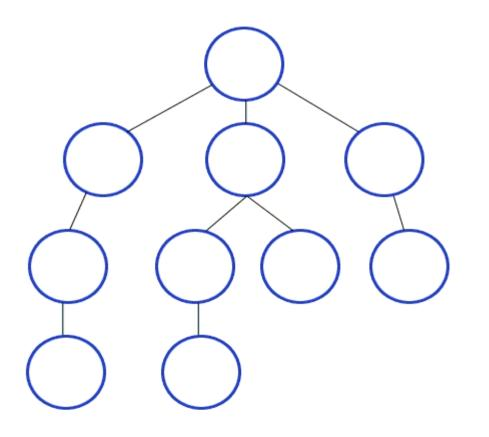
However....

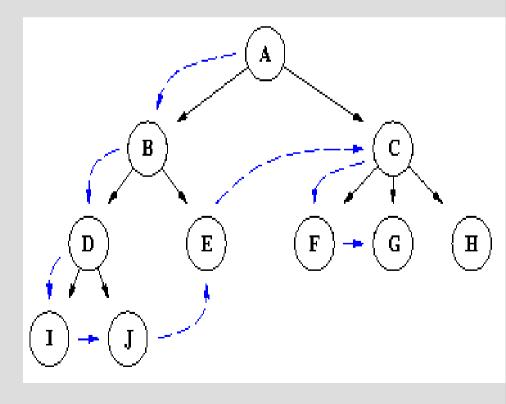
3&4. Time complexity = space complexity =  $O(b^{1+C*/min(path cost)})$ , where C\* cost of

optimal solution (much worse than BFS)

## Depth first search

DFS is same as BFS except with a FILO (or LIFO) instead of a FIFO queue





## Depth first search

#### Metrics:

- 1. Might not terminate (not correct) (e.g. in vacuum world, if first expand is action L)
- 2. Non-optimal (just... no)
- 3. Time complexity =  $O(b^m)$
- 4. Space complexity = O(b\*m)

Only way this is better than BFS is the space complexity...

## Depth limited search

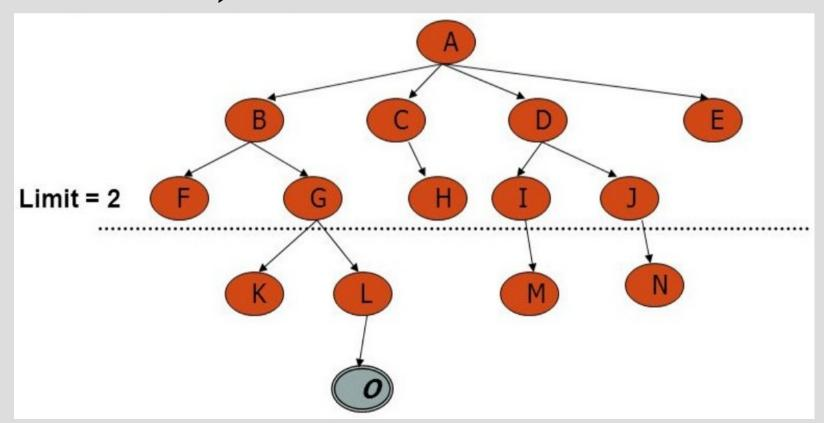
DFS by itself is not great, but it has two (very) useful modifications

<u>Depth limited search</u> runs normal DFS, but if it is at a specified depth limit, you cannot have children (i.e. take another action)

Typically with a little more knowledge, you can create a reasonable limit and makes the algorithm correct

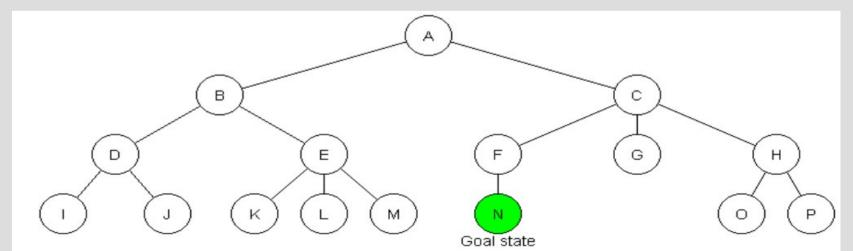
## Depth limited search

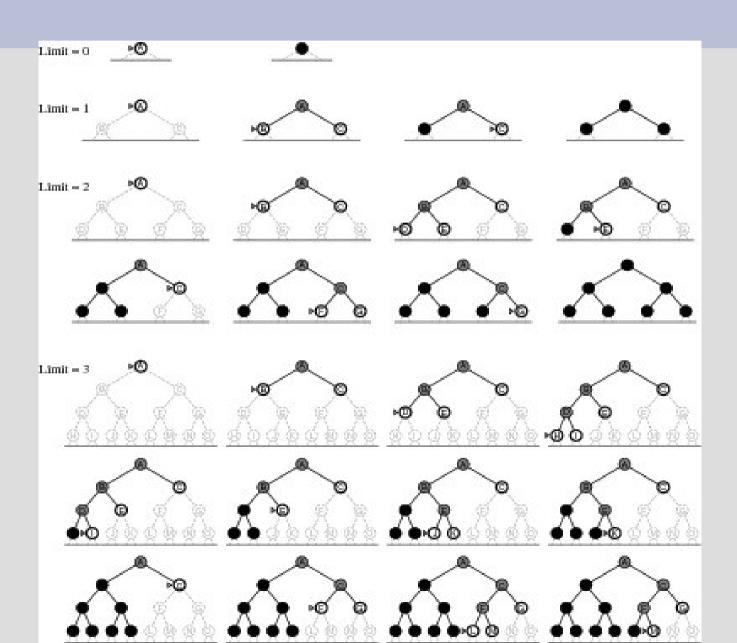
However, if you pick the depth limit before d, you will not find a solution (not correct, but will terminate)



Probably the most useful uninformed search is <u>iterative deepening DFS</u>

This search performs depth limited search with maximum depth 1, then maximum depth 2, then 3... until it finds a solution





The first few states do get re-checked multiple times in IDS, however it is not too many

When you find the solution at depth d, depth 1 is expanded d times (at most b of them)

The second depth are expanded d-1 times (at most b<sup>2</sup> of them)

Thus  $d \cdot b + (d-1) \cdot b^2 + \dots + 1 \cdot b^d = O(b^d)$ 

#### Metrics:

- 1. Complete
- 2. Non-optimal (unless uniform cost)
- 3. O(b<sup>d</sup>)
- 4. O(b\*d)

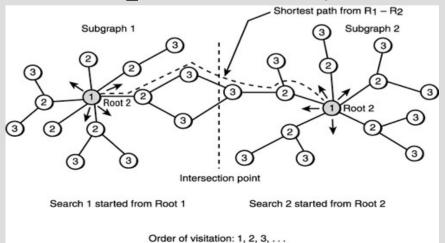
Thus IDS is better in every way than BFS (asymptotically)

Best uninformed we will talk about

## Bidirectional search

Bidirectional search starts from both the goal and start (using BFS) until the trees meet

This is better as 2\*(b<sup>d/2</sup>) < b<sup>d</sup> (the space is much worse than IDS, so only applicable to small problems)



# Summary of algorithms Fig. 3.21, p. 91

Criterion	Breadth- First	Uniform- Cost	Depth- First	Depth- Limited	Iterative Deepening DLS	Bidirectional (if applicable)
Complete?	Yes[a]	Yes[a,b]	No	No	Yes[a]	Yes[a,d]
Time	O(bd)	Ο(b <sup>[1+C*/ε]</sup> )	O(b <sup>m</sup> )	O(b )	O(bd)	O(b <sup>d/2</sup> )
Space	O(bd)	Ο(b <sup>[1+C*/ε]</sup> )	O(bm)	O(bl)	O(bd)	O(b <sup>d/2</sup> )
Optimal?	Yes[c]	Yes	No	No	Yes[c]	Yes[c,d]

Generally the preferred

uninformed search strategy

There are a number of footnotes, caveats, and assumptions.

See Fig. 3.21, p. 91.

- [a] complete if b is finite
- [b] complete if step costs  $\geq \varepsilon > 0$
- [c] optimal if step costs are all identical (also if path cost non-decreasing function of depth only)
- [d] if both directions use breadth-first search (also if both directions use uniform-cost search with step costs  $\geq \varepsilon > 0$ )