Decision Trees (Ch. 18.1-18.3)

How Would You Decide?		
	DECISIONS I MAKE] 🔮
What's the Problem? My Sist	er socked me i	n the nose.
Information Needed My Sister is 1.4	Her, it burtia	
Punch her lightiout Positive consequences	Option B	Option C lock here the doset Positive Consequences
J will be happy Negative Consequences	She will get in trad	Lon't Sceary
I will get in trouble	Luill be a tottle tail. My choice	

We will (finally) move away from uncertainty (for a bit) and instead focus on <u>learning</u>

Learning algorithms benefit from flexibility to solver a wide range of problems, especially: (1) Cannot explicitly program (what set of if-statements/loops tells dogs from cats?)

(2) Answers might change over time (what is "trendy" right now?)

We can categorize learning into three types:

Unsupervised = No explicit feedback


Reinforcement = Get a reward or penalty based on quality of answer

Supervised = Have a set of inputs with the correct answer/output ("labeled data")

Horse:



House:




Unsupervised: Computer guesses: "donkey", "spaceship" You don't tell it anything: "…"

Horse:



House:




Reinforcement:

Computer guesses: "donkey", "spaceship" You answer: "close", "not really"

Horse:



House:



Supervised: Computer doesn't guess: "…" You tell: "that is horse", "that is house"

We can categorize learning into three types:

Unsupervised = No explicit feedback

Reinforcement = Get a reward or penalty based on quality of answer

easiest... so we will assume this for a while Supervised = Have a set of inputs with the correct answer/output ("labeled data")

Learning Trade-offs

One import rule is <u>Ockham's razor</u> which is: if two options work equally well, pick simpler

For example, assume we want to find/learn a line that passes through: (0,0), (1,1), (2,2)

Quite obviously "y=x" works, but so does "y=x³-3x²+3x" ... "y=x" is a better choice

Learning Trade-offs

A similar (but not same) issue that we often face in learning is <u>overfitting</u>

This is when you try too hard to match your data and lose a picture of the "general" pattern

This is especially important if noise or errors are present in the data we use to learn (called <u>training data</u>)

Learning Trade-offs

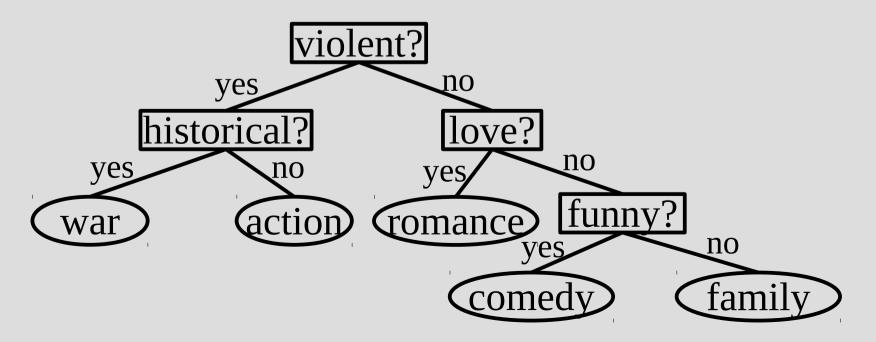
A simple example is suppose you want a line that passes through more points: (0,0), (1,1), (2,2), (3,3), (4,4), (5,5.1), (6,6)

Line "y=x" does not quite work due to (5,5.1)

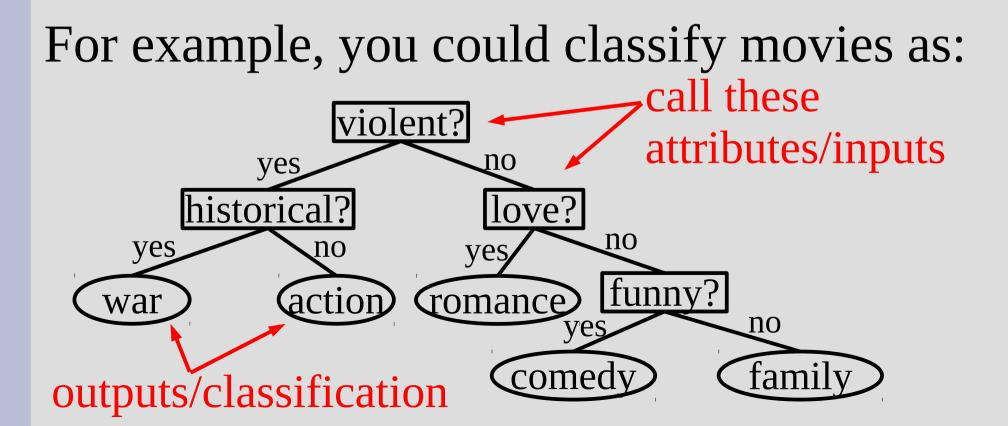
But it might not be worth using a degree 6 polynomial (not because finding one is hard), as it will "wiggle" a lot, so if we asked for y when x=10... it will be huge (or very negative)

One of the simplest ways of learning is a <u>decision tree</u> (i.e. a flowchart... but no loops)

For example, you could classify movies as:

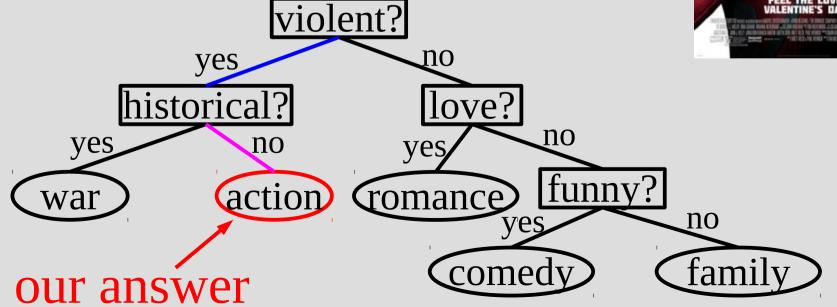


One of the simplest ways of learning is a <u>decision tree</u> (i.e. a flowchart... but no loops)



If I wanted to classify Deadpool our inputs might be: [violent=yes, historical=no, love=not really, funny=yes]



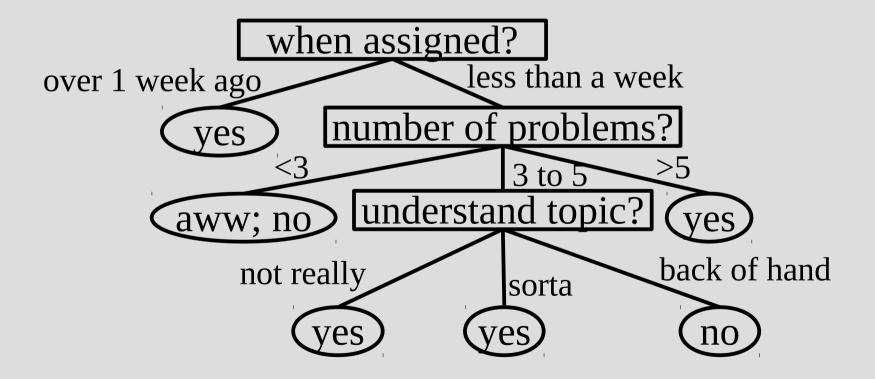


In our previous example, the attributes/inputs were binary (T/F) and output multivariate

The math is it simpler the other way around, input=multivariate & output=binary

An example of this might be deciding on whether or not you should start your homework early or not

Do homework early example:



Making Trees

... but how do you **make** a tree from data?

Example	А	В	С	D	Е	Ans
1	Т	low	big	twit	5	Т
2	Т	low	small	FB	8	Т
3	F	med	small	FB	2	F
4	Т	high	big	snap	3	Т
5	Т	high	small	goog	5	F
6	F	med	big	snap	1	F
7	Т	low	big	goog	9	Т
8	F	high	big	goog	7	Т
9	Т	med	small	twit	2	F
10	F	high	small	goog	4	F

Making Tress: Brute Force

The brute force (try every option; find best) way would be: let n = 5 = number attributes

If these were all T/F attributes... there would be $2^{n}=2^{5}$ rows for a full truth table

Example	А	В	С	D	Е	Ans
1	Т	low	big	twit	5	Т
2	Т	low	small	FB	8	Т
3	F	med	small	FB	2	F
4	Т	high	big	snap	3	Т
5	Т	high	small	goog	5	F
6	F	med	big	snap	1	F
7	Т	low	big	goog	9	Т
8	F	high	big	goog	7	Т
9	Т	med	small	twit	2	F
10	F	high	small	goog	4	F

Making Tress: Brute Force

But each row of the truth table could be T/F

So the number of T/F combinations in the answer is:

 $2^{rows} = 2^{2^n}$

This is very gross, so brute force is out

Example	А	В	С	D	Е	Ans
1	т	low	big	twit	5	т
2	Т	low	small	FB	8	Т
3	F	med	small	FB	2	F
4	Т	high	big	snap	3	Т
5	Т	high	small	goog	5	F
6	F	med	big	snap	1	F
7	Т	low	big	goog	9	Т
8	F	high	big	goog	7	Т
9	Т	med	small	twit	2	F
10	F	high	small	goog	4	F

There are two key facts to notice:(1) You need to pick an attribute to "split" on(2) Then you have a recursive problem(1 less attribute, fewer examples)

Example	Α	В	С	D	Е	Ans		1•/	л										
1	Т	low	big	twit	5	Т	S	olit.	A				Ē		-				
2	Т	low	small	FB	8	Т		_			Т				F				
3	F	med	small	FB	2	F			_										
4	Т	high	big	snap	3	Т		Example	В	С	D	E	Ans	Example	В	С	D	E	Ans
5	Т	high	small	goog	5	F		1	low	big	twit	5	Т	3	med	small	FB	2	F
6	F	med	big	snap	1	F		2	low	small	FB	8	Т	6	med	big	snap	1	F
7	Т	low	big	goog	9	Т		4	high	big	snap	3	Т	8	high	big	goog	7	Т
8	F	high	big	goog	7	Т		5	high	small	goog	5	F	10	high	small	goog	4	F
9	Т	med	small	twit	2	F		7	low	big	goog	9	Т						
10	F	high	small	goog	4	F		9	med	small	twit	2	F						

This gives a fairly straight-forward recursive algorithm:

def makeTree(examples):
if output all T (or all F), make a leaf & stop
else (1) A=pick attribute to split on
 for all values of A:
 (2) makeTree(examples with A val)

What attribute should you split on?

Does it matter?

If so, what properties do you want?

What attribute should you split on? A very difficult question, the best answer is intractable so we will approximate

Does it matter? Yes, quite a bit!

If so, what properties do you want? We want a variable that separates the trues from falses as much as possible

To determine which node to use, we will do what CSci people are best at: copy-paste someone else's hard work

Specifically, we will "borrow" ideas from information theory about <u>entropy</u> (which, in turn, is a term information theory "borrowed" from physics)

Entropy means a measure of disorder/chaos

You can think of entropy as the number of "bits" needed to represent a problem/outcome

For example, if you flipped a fair coin... you get heads/tails 50/50

You need to remember both numbers (equally) so you need 1 bit (0 or 1) for both possibilities

If you rolled a 4-sided die, you would need to remember 4 numbers (1, 2, 3, 4) = 2 bits

A 6-sided die would be $log_2(6) = 2.585$ bits

If the probabilities are not uniform, the system is less chaotic... (fewer bits to "store" results)

So a coin always lands heads up: $\log_2(1) = 0$

Since a 50/50 coin = 1 entropy/bits ... and a 100/0 coin = 0 entropy/bits

Then a 80/20 coin = between 0 and 1 bits

The formal formula is entropy, H(V), is: $H(V) = \sum_{k} P(v_k) \log_2 \frac{1}{P(v_k)} = -\sum_{k} P(v_k) \log_2 P(v_k)$... where V is a random variable and v_k is one entry in V (only uses prob, not value part)

 $H(V) = \sum_{k} P(v_k) \log_2 \frac{1}{P(v_k)} = -\sum_{k} P(v_k) \log_2 P(v_k)$... so a 50/50 coin is random variable: x = [(0.5, heads), (0.5, tails)] $H(x) = -0.5 \cdot \log_2(0.5) - 0.5 \cdot \log_2(0.5) = 1$ Then... for our other examples: y = [(0.8, heads), (0.2, tails)] $H(y) = -0.8 \cdot \log_2(0.8) - 0.2 \cdot \log_2(0.2) = 0.7219$ z = [(1/6, 1), (1/6, 2), (1/6, 3), ... (1/6, 6)] $H(z) = 6 \cdot (-\frac{1}{6} \cdot \log_2(\frac{1}{6}))$ $= -\log_2(\frac{1}{6}) = \log_2(6) = 2.585$

How can we use entropy to find good splits? $H(V) = \sum_{k} P(v_k) \log_2 \frac{1}{P(v_k)} = -\sum_{k} P(v_k) \log_2 P(v_k)$

How can we use entropy to find good splits? $H(V) = \sum_{k} P(v_k) \log_2 \frac{1}{P(v_k)} = -\sum_{k} P(v_k) \log_2 P(v_k)$

Compare entropy/disorder before and after

SI	oli	t:		bef	ore: 5 T, 5 Fmove info he														
Example	Α	В	С	D	Е	Ans		1.	л							1	T	ר	\mathbf{D}
1	Т	low	big	twit	5	Т	S	plit	A	L T	2F		E	<u>`?</u>	_	1	. T ,	S,	Г
2	Т	low	small	<u>FB</u>	8	Т				_ _,					F				
3	F	med	small	F₿	2	F													
4	Т	high	big	snap	3	Т		Example	В	С	D	E	Ans	Example	В	С	D	Е	Ans
5	Т	high	small	goog	5	F		1	low	big	twit	5	Т	3	med	small	FB	2	F
6	F	med	big	snap	1	F		2	low	small	FB	8	Т	6	med	big	snap	1	F
7	Т	low	big	<u>goog</u>	9	Т		4	high	big	snap	3	Т	8	high	big	goog	7	Т
8	F	high	big	goog	7	Т		5	high	small	goog	5	F	10	high	small	goog	4	F
9	Т	med	small	twit	2	F		7	low	big	goog	9	Т						
10	F	high	small	goog	4	F		9	med	small	twit	2	F						

How can we use entropy to find good splits? $H(V) = \sum_{k} P(v_k) \log_2 \frac{1}{P(v_k)} = -\sum_{k} P(v_k) \log_2 P(v_k)$

Compare entropy/disorder before and after split: 5 T, 5 F % of total true [A?]

 $H(before) = -0.5 \cdot \log_2(0.5) - 0.5 \cdot \log_2(0.5) = 1$ $H(after = T) = -0.667 \cdot \log_2(0.667) - 0.333 \cdot \log_2(0.333) = 0.918$ $H(after = F) = -0.25 \cdot \log_2(0.25) - 0.75 \cdot \log_2(0.75) = 0.811$

4 T.

1 T, 3 F

How can we use entropy to find good splits? $H(V) = \sum_{k} P(v_k) \log_2 \frac{1}{P(v_k)} = -\sum_{k} P(v_k) \log_2 P(v_k)$

Compare entropy/disorder before and after split: 5 T, 5 F % of total true 5 T, 5 F A?

 $H(before) = -0.5 \cdot \log_2(0.5) - 0.5 \cdot \log_2(0.5) = 1$ $H(after = T) = -0.667 \cdot \log_2(0.667) - 0.333 \cdot \log_2(0.333) = 0.918$ $H(after = F) = -0.25 \cdot \log_2(0.25) - 0.75 \cdot \log_2(0.75) = 0.811$

 $4 T_{2}$

1 T. 3 F

Random variables (of course)! after_A = [(6/10, 0.918), (4/10, 0.811)] 6 of 10 examples had A=T So expected/average entropy after is: $E[after_A] = 0.6 \cdot 0.918 + 0.4 \cdot 0.811 = 0.875$

We can then compute the difference (or <u>gain</u>): $Gain(A) = H(before) - H(after_A) = 1 - 0.875 = 0.125$ More "gain" is means less disorder after

So we can find the "gain" for each attribute and pick the argmax attribute

This greedy approach is not guaranteed to get the shallowest (best) tree, but does well

However, we might be over-fitting the data... but we can use entropy also determine this

Statistics Rant

Next we will do some statistics

\rantOn
Statistics is great at helping you make
correct/accurate results

Consider this runtime data, is alg. A better?

А	5.2	6.4	3.5	4.8	3.6
В	5.8	7.0	2.8	5.1	4.0

Statistics Rant

Not really... only a 20.31% chance A is better (too few samples, difference small, var large)

А	5.2	6.4	3.5	4.8	3.6
В	5.8	7.0	2.8	5.1	4.0

Yet, A is faster 80% of the time... so you might be mislead in how great you think your algorithm is \rantOff

We can frame the problem as: what is the probability that this attribute just randomly classifies the result

Before our "A" split, we had with 5T and 5F A=T had 4T and 2F

So 6/10 of our examples went A=T... if these 6/10 randomly picked from the 5T/5F we should get 5*6/10 T on average randomly

Formally, let p=before T=5, n=before false=5 $p_{A=T}=T$ when "A=T" = 4 $n_{A=F}=F$ when "A=T" = 2 ... and similarly for $p_{A=F}$ and $n_{A=F}$

Then we compute the expected "random" outcomes:

 $\hat{p}_{k} = p \cdot \frac{p_{k} + n_{k}}{p + n}$ $\hat{n}_{k} = n \cdot \frac{p_{k} + n_{k}}{p + n}$ 5 * 6/10 = 3 T on average by "luck"

We then compute (a "test statistic"):

 $x = \sum \frac{(p_k - \hat{p}_k)^2}{\hat{p}_{l.}} + \frac{(n_k - \hat{n}_k)^2}{\hat{p}_{l.}}$ $=\frac{(p_{A=T}-\hat{p}_{A=T})^2}{\hat{p}_{A=T}}+\frac{(n_{A=T}-\hat{n}_{A=T})^2}{\hat{n}_{A=T}}$ $+\frac{(p_{A=F}-\hat{p}_{A=F})^2}{\hat{p}_{A=F}}+\frac{(n_{A=F}-\hat{n}_{A=F})^2}{\hat{n}_{A=F}}$ $=\frac{(4-3)^2}{3} + \frac{(2-3)^2}{3} + \frac{(1-2)^2}{3} + \frac{(3-2)^2}{3}$ = 1.667

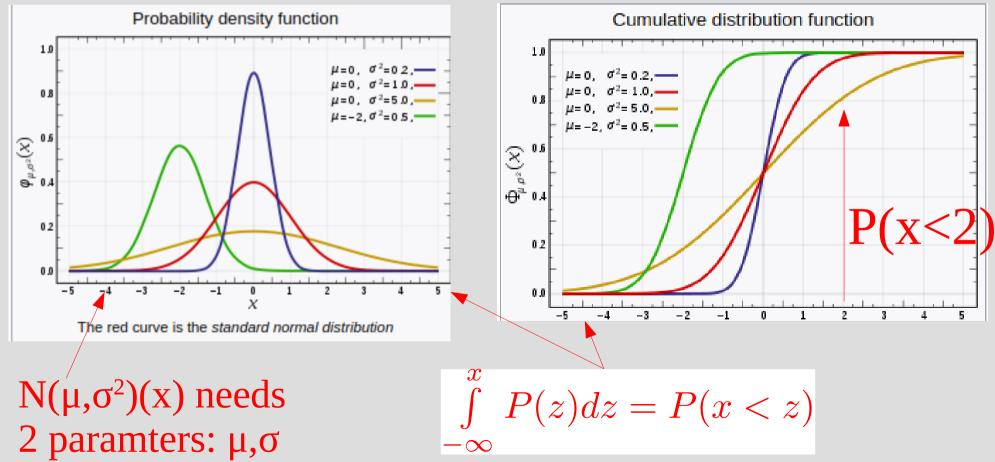
Once we have "x" we can jam it into the χ^2 (chi-squared) distribution: $\chi^2(1)(x) = \chi^2(1)(1.667) = 0.19671$

= [possible attribute values] -1 (degrees of freedom)
So there is a 19.67% chance this variable
is just "randomly" assigning... so we might
want to not use "A" here (other places maybe)
for T/F happens when x>3.841

The "typical" threshold we look for is 5% of being "random"... if so, could collapse node

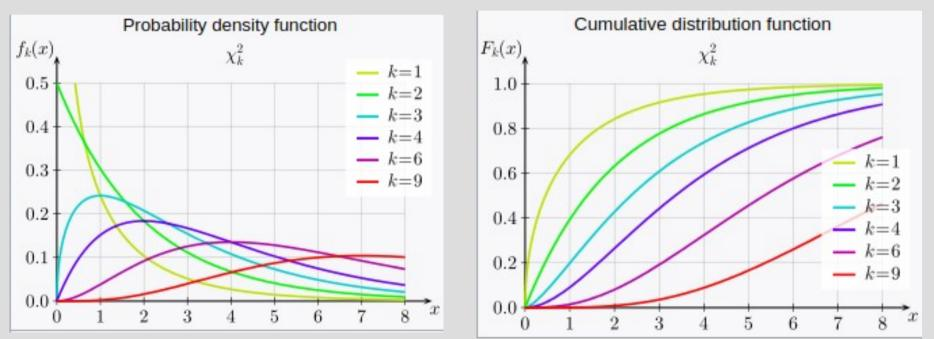
What is this x² thing?

I think most people are familiar with the "bell"/normal/Gaussian distribution:



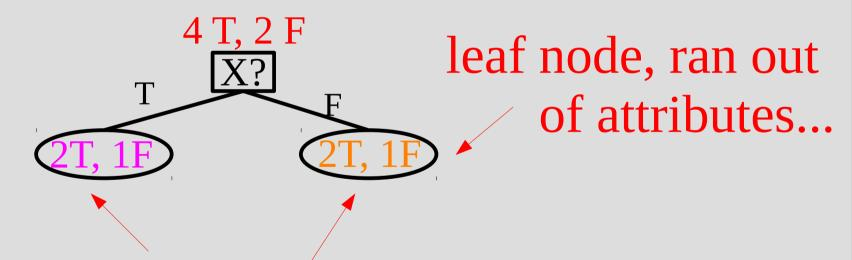
What is this x² thing?

a statistics thing... out of the scope of this course χ^2 is just a different distribution that only requires 1 parameter (degrees of freedom)



Written both as $\chi^2(k,x)$ or $\chi^2(k)(x)$

So, suppose you had a "bad" attribute (conflicting examples/inputs in this case):



more T than F so just "guess" T Notice the attribute "X" is not really helping (at all...), so you could just remove it

Complications

There are a number of complications: (1) Attributes with more possible "values" seem better than they are (2) Integers/doubles you typically want to threshold to remove issue of (1) (3) If you want a continuous output rather than a classification, your leaf needs to be a function rather than a single value